

COVE Meeting

CITIZENS' CONSTRUCTION OVERSIGHT AND VALUE ENGINEERING

May 21, 2020

Virtual COVE Meeting Agenda

Thursday, May 21, 2020 @ 9:00 a.m. WebEx Virtual Meeting

| I. | Call to Order and Approval of February COVE Meeting Minutes - Ksenia Merck, Chair Pg. 1-4 |
|------|---|
| | Chair Comments |
| II. | Departmental Reports |
| | • Finance Report - Dale Kelly/Judith Padres Pg. 5-13 |
| | Project Status Report - Mark O'Connor/Craig Jackson Pg. 14-41 |
| | Change Orders - Ed Ames Pg. 42-59 |
| III. | Presentation - Follow-upEthics Policy – Vivian Cocotas |
| IV. | Discussion and Adjournment |

- - The next COVE Meeting will held on June 18, 2020



COVE MEETING MINUTES



The Construction Oversight and Value Engineering Committee (COVE) monthly meeting convened on Thursday, February 20, 2020 at 8:00 a.m., at Facilities Services, 6501 Magic Way, Bldg. 200, Orlando, Florida 32809.

COVE Members in Attendance: Ksenia Merck, Pat Knipe, Stuart Kramer, Sarah Taylor and Mario Cuello.

OCPS Staff in Attendance: Superintendent Barbara Jenkins, Chair Teresa Jacobs, John Morris, General Counsel Amy Envall, Dale Kelly, Judith Padres, Mark O'Connor, Craig Jackson, Joycelyn Henson, Aaron Smith, Ed Ames, Rory Salimbene, Basem Ghneim, Mike Winter, Rosalyn Simmons, Rocco Williams, Linda Lindsey, Alva Johnson, Toni Greene, Tamara Andrews, and Sandra Roopwah (as scribe).

Call to Order:

A quorum was established and Chair Ksenia Merck called the meeting to order at 8:07 a.m.

Approval of Minutes

The minutes from October 23, 2019 were presented and approved unanimously by the committee.

Chair Comments

Ksenia Merck announced two new members have joined COVE Committee (Sarah Taylor and Jeff Hart). She welcomed Sarah Taylor to the Committee. Ksenia Merck also welcomed School Board Chair Teresa Jacobs and General Counsel Amy Envall to the COVE Meeting. Ksenia Merck gave a brief overview of the White Paper she created in regard to the 2017 for Capital Renewal Fund.

Chair Teresa Jacobs expressed her concerns about the amount of portable classrooms in the District and it not having adequate safety measures in place. She recommends that the District fortify safety in portable classrooms. Chair Jacobs suggested borrowing money from Capital Renewal Fund to build new schools but still maintain the \$200 million de minimis.

Action Items

- Ethics Policy, Sunshine Law
- Solar Energy Presentation
- COVE Orientation for New Members



Priority List for Capital Renewal Funds

Departmental Reports

> Finance Report

Judith Padres provided an update of Sales Tax Revenue projects. There is no budget amendment to report this month.

Dale Kelly reported Sales Tax collections for the current budget year. He mentioned year-to-date, the District has exceed projections by 5.33 percent. Since 2003, the total cumulative Sales Tax Revenue collected is slightly under \$3.2 billion.

Project Status Update

Mark O'Connor reported that both Capital and Capital Renewal projects are tracking well. There are no budget changes to report this month for new/replacement and comprehensive renovation schools.

Mario Cuello questioned the savings of \$1.2 million for Lake Como K8. Mark O' Connor explained that the GM was less than budgeted.

Pat Knipe asked if all the Closeout projects are delayed due to safety enhancement upgrade and is it factored in the scope for new projects. Mark O'Connor explain all safety enhancement systems are currently included in the scope of work for new projects.

Mark O' Connor mentioned as the Capital Renewal Program wraps up; there are \$168 million for planning, design and construction and \$78 million for closeout projects. Adding up to \$244 million in Capital Renewal Funds.

Pat Knipe asked for an explanation of Colonial 9th Grade Center budget changes. Mark O' Connor said it was a combination of additional scope and market conditions.

Superintendent Jenkins suggest adding a footnote to the chart for any amended project that is under \$10 million.

Ksenia Merck confirmed under \$10 million is a foot note, over \$10 million will be copy of the addendum.

Craig Jackson reported there are currently 13 projects under construction amounting to approximately \$513 million. He briefed the Committee on projects under construction, substantial completions, anticipated future milestones, projects in closeout and those in the design phase.

John Morris noted that the new design for Elementary Schools and High Schools will include alternative energy.

Dr. Jenkins noted that a Public/Private partnership for Solar may be an option.

Chair Teresa Jacobs inquired about what safety measures are in place for the existing classroom buildings at Pinar and Rolling Hills Elementary Schools. Superintendent Jenkins explained the buildings are not openly accessible to the public and they all have cardkey entry points.

Pat Knipe questioned the County's concern for Site 85-E-W-4 and if the County did not approve the site plan beforehand. Basem Ghneim noted it was a combination of traffic study and our design guidelines, hence the cost increase. Chair Teresa Jacobs asked if the County approved the plot when first submitted. Basem Ghneim explained that it was an oversight on both the County and Facilities. He mentioned that the designer did not follow our design guidelines, therefore was assesses as an omission against the designer.

Craig Jackson reported there are 33 active Capital Renewal projects currently in progress amounting to approximately \$167 million. This is a decrease of \$5.6 million since our last report. Presently, there are 10 projects in planning, 9 projects in design, and 14 projects under construction.

Chair Teresa Jacobs has asked staffs to reevaluate safety enhancement for portable classrooms.

Pat Knipe asked how many classroom portables are being use. Mike Winter said currently there are 2200 portables and is projected to closeout 2020 calendar year with 1921 portables. The District initially started with 4700 portables.

> W/MBE Update

Joycelyn Henson and Aaron Smith presented the M/WBEs, LBDs and VBEs report for the first and second quarter of Fiscal Year 2020. Joycelyn Henson explained the School Board policy requires 23 percent of MWBE sub-contractor participation for construction and 15 percent for professional services. She noted that for FY20Q1 & Q2 there were 24 percent participation for construction and 19 percent for professional services.

Presentation/Report

> Financial Audit Update

Pat Knipe provided the Committee with a detailed overview of the Sales Tax and Capital Renewal Audit, including the balance sheet, statement of revenues,



expenditures, changes in the fund balance and notes to financial statements.

Chair Teresa Jacobs asked if the digital devices funded from Capital expenditures or Operational budget. Dale Kelly and Pat Knipe said the cost for digital devices are included in the second Sales Tax Referendum, however; it was not included in the first Sales Tax.

Chair Teresa Jacobs provided an overview to the Committee about House Bill 7103 that passed by legislator last July. The new Bill has a provision that states any mitigation dollars collected; there will be a credit on impact fees. This has resulted to cause land use and zoning approvals to be on hold throughout Orange County.

Discussion/Adjournment

- The next meeting will be held on Thursday, March 19, 2020 at 8 a.m., at Facilities Services, 6501 Magic Way, Bldg. 200, Orlando, Florida 32809.
- As there were no further business, the meeting was adjourned at 10:25 a.m.

| Minutes Authenticated by: | |
|--------------------------------------|------------------|
| Ksenia Merck Chairman COVE Committee | Date of approval |
| Amy Envall General Counsel | Date of approval |



Sales Tax Referendum Projects and Expenditures/Commitments History to Date May 11th, 2020

| | | | | | | | | _ | | | | |
|------|---------------------------|-----------------------------|-----------------------|------|----------------|----------------|-------|--------|--------|---------|---------|-----------------------------|
| | | | | Fisc | al Years 2003- | | | | | | | |
| | | | | | 2019 | FY2020 Current | | | | | | |
| Prty | School Name | Architect | Contractor | Ex | kpenditures | Budget | 20 Pr | re-Enc | 20 Enc | 20 Exp | Balance | Project Status |
| 1 | Meadowbrook Middle | Schenkel Shultz | H.C. Beck | \$ | 26,049,489 | \$ - | \$ | - | \$ - | \$ - | \$ - | Complete |
| 2 | Liberty Middle | Hunton Brady Architects | Ajax Corporation | \$ | 17,662,038 | \$ - | \$ | - | \$ - | \$ - | \$ - | Complete |
| 3 | McCoy Elementary | Schenkel Shultz | Turner Construction | \$ | 14,533,402 | \$ - | \$ | - | \$ - | \$ - | \$ - | Complete |
| 4 | Jackson Middle | Rhodes and Brito Architects | Centex Rooney | \$ | 20,067,753 | \$ - | \$ | - | \$ - | \$ - | \$ - | Complete |
| 5 | Windy Ridge K-8 | BRPH Architects | Wharton Smith | \$ | 26,815,040 | \$ - | \$ | - | \$ - | \$ - | \$ - | Complete |
| 6 | Colonial 9th Grade Center | Starmer Ranaldi | Skanska/JCB | \$ | 25,576,872 | \$ - | \$ | - | \$ - | \$ - | \$ - | Complete |
| 7 | Ridgewood Park Elementary | Vitetta Group | Barton Malow | \$ | 17,592,971 | \$ - | \$ | - | \$ - | \$ - | \$ - | Complete |
| 8 | Tildenville Elementary | Hanson Professional Svs | Biltmore Construction | \$ | 12,034,843 | \$ - | \$ | - | \$ - | \$ - | \$ - | Complete |
| 9 | Bonneville Elementary | Stottler Stagg | Welbro Bldg Corp. | \$ | 14,177,594 | \$ - | \$ | - | \$ - | \$ - | \$ - | Complete |
| 10 | Bay Meadows Elementary | Starmer Ranaldi | Wharton Smith | \$ | 16,276,478 | \$ - | \$ | - | \$ - | \$ = | \$ - | Complete |
| 11 | Cheney Elementary | Reynolds, Smith & Hills | Williams Company | \$ | 14,436,372 | \$ - | \$ | - | \$ - | \$ - | \$ - | Complete |
| 12 | Catalina Elementary | Schenkel Shultz | Walker & Company | \$ | 16,627,751 | \$ - | \$ | - | \$ - | \$ - | \$ - | Complete |
| 13 | Sadler Elementary | C.T Hsu | Morganti Group | \$ | 17,127,955 | \$ - | \$ | - | \$ - | \$ - | \$ - | Complete |
| 14 | Union Park Middle | C.T Hsu | McCree | \$ | 3,882,638 | \$ - | \$ | - | \$ - | \$ - | \$ - | Complete |
| 15 | Apopka 9th GC | | | \$ | - | \$ - | \$ | - | \$ - | \$ - | \$ - | Complete/Incl as part of HS |
| 16 | Apopka High | Schenkel Shultz | Skanska/JCB | \$ | 80,625 | \$ - | \$ | - | \$ - | \$ - | \$ - | Complete |
| 17 | Windermere Elementary | Harvard Jolly | McCree | \$ | 15,267,318 | \$ - | \$ | - | \$ - | \$ = | \$ - | Complete |
| 18 | Orlo Vista Elementary | Reynolds, Smith & Hills | Wiliams Construction | \$ | 10,853,196 | \$ - | \$ | - | \$ - | \$ - | \$ - | Complete |
| 19 | Lockhart Middle | Reynolds, Smith & Hills | Barton Malow | \$ | 21,698,980 | \$ - | \$ | - | \$ - | \$ - | \$ - | Complete |
| 20 | Conway Elementary | BRPH Architects | Wiliams Construction | \$ | 15,540,301 | \$ - | \$ | - | \$ - | \$ = | \$ - | Complete |
| 21 | Robinswood Middle | Rhodes and Brito Architects | Hunt Gomez | \$ | 25,225,527 | \$ - | \$ | - | \$ - | \$ - | \$ - | Complete |
| 22 | Lee Middle | C.T Hsu | Clark Construction | \$ | 26,790,976 | \$ - | \$ | - | \$ - | \$ - | \$ - | Complete |
| 23 | Lakemont Elementary | C.T Hsu | Wharton Smith | \$ | 18,086,426 | \$ - | \$ | - | \$ - | \$ - | \$ - | Complete |
| 24 | West Orange HS | | | \$ | - | \$ - | \$ | - | \$ - | \$ - | \$ - | Compl. Refunded 06 COPS |
| 25 | Shenandoah Elementary | Rhodes and Brito Architects | Ruby Builders | \$ | 14,120,543 | \$ - | \$ | - | \$ - | \$ - | \$ - | Complete |
| 26 | Killarney Elementary | Hunton Brady Architects | Wharton Smith | \$ | 13,241,138 | \$ - | \$ | - | \$ - | \$ - | \$ - | Complete |
| 27 | Metro West Elementary | Starmer Ranaldi | Morganti Group | \$ | 18,651,509 | \$ - | \$ | - | \$ - | \$ - | \$ - | Complete |
| | Conway Middle | Vitetta Group | Walker & Company | \$ | 24,529,005 | \$ - | \$ | - | \$ - | \$ - | \$ - | Complete |
| 29 | Maitland Middle | Rhodes and Brito Architects | Welbro Bldg Corp. | \$ | 24,078,829 | \$ - | \$ | - | \$ - | \$ - | \$ - | Complete |
| 30 | Palm Lake Elementary | Starmer Ranaldi | Morganti Group | \$ | 16,680,694 | \$ - | \$ | - | \$ - | \$ - | \$ - | Complete |
| 31 | Apopka Middle | BRPH Architects | Williams Company | \$ | 30,888,502 | \$ - | \$ | - | \$ - | \$ - | \$ - | Complete |
| 32 | Columbia Elementary | Schenkel Shultz | Skanska/JCB | \$ | 18,015,384 | \$ - | \$ | - | \$ - | \$ - | \$ - | Complete |
| 33 | Edgewater High | C.T Hsu | WG Mills | \$ | 5,945,259 | \$ - | \$ | - | \$ - | \$ = | \$ - | Complete |
| 34 | Discovery Middle | Vitetta Group | McCree | \$ | 4,174,752 | \$ - | \$ | - | \$ - | \$ - | \$ - | Complete |
| 35 | Winter Park 9th GC | DLR Group | Skanska/JCB | \$ | 26,419,994 | \$ - | \$ | - | \$ - | \$ - | \$ - | Complete |
| 36 | University High | Reynolds, Smith & Hills | Hunt Gomez | \$ | 37,722,232 | \$ - | \$ | - | \$ - | \$ - | \$ - | Complete |
| 37 | Walker Middle | Rhodes and Brito Architects | Walker & Company | \$ | 3,029,630 | \$ - | \$ | - | \$ - | \$ - | \$ - | Complete |
| 38 | Lake Sybelia Elementary | Vitetta Group | Williams Company | \$ | 10,851,745 | \$ - | \$ | - | \$ - | \$ = | \$ - | Complete |
| 39 | Piedmont Lake Middle | Vitetta Group | Williams Company | \$ | 4,079,195 | \$ - | \$ | - | \$ - | \$ - | \$ | Complete |
| 40 | Dr. Phillips 9th GC | | | \$ | | \$ - | \$ | - | \$ - | \$ - | \$ - | Incl as part of HS |
| 41 | Rosemont ES | Rhodes and Brito Architects | Wharton Smith | \$ | 6,837,233 | \$ - | \$ | - | \$ - | \$ - | \$ - | Complete |
| | Azalea Park ES | Song and Associates | Welbro Bldg Corp. | \$ | 14,572,096 | \$ - | \$ | - | \$ - | \$ - | \$ - | Complete |
| 43 | Hunters Creek ES | BRPH Architects | PPI | \$ | 3,313,586 | \$ - | \$ | - | \$ - | \$ - | \$ - | Complete |
| 44 | Hunters Creek MS | Vitetta Group | Williams Company | \$ | 3,400,546 | \$ - | \$ | - | \$ - | \$ - | \$ - | Complete |
| | Waterbridge ES | Stottler Stagg | Walker & Company | \$ | 15,684,055 | \$ - | \$ | - | \$ - | \$ - | \$ - | Complete |
| | Chickasaw ES | Hunton Brady Architects | Walker & Company | \$ | 12,246,375 | \$ - | \$ | - | \$ - | \$ - | \$ - | Complete |

Sales Tax Referendum Projects and Expenditures/Commitments History to Date May 11th, 2020

| | | | | Fisc | al Years 2003- | | | | | | | | | | | |
|----------|---------------------------------|----------------------------------|---------------------|------|--------------------------|----------|---------------------|----|-----------|----|-----------|----|-----------|----|------------|---|
| | | | | | 2019 | FY2 | 020 Current | | | | | | | | | |
| Prty | School Name | Architect | Contractor | l E | xpenditures | | Budget | 2 | 0 Pre-Enc | | 20 Enc | | 20 Exp | | Balance | Project Status |
| | nge Center ES | BRPH Architects | McCree | \$ | 10,661,217 | \$ | - | \$ | - | \$ | | \$ | - | \$ | - | Complete |
| 48 Rive | erdale ES | Reynolds, Smith & Hills | Hodges Brothers | \$ | 893,641 | \$ | - | \$ | - | \$ | - | \$ | - | \$ | - | Complete |
| 49 Got | ha MS | Vitetta Group | Williams Company | \$ | 4,147,754 | \$ | - | \$ | - | \$ | - | \$ | - | \$ | - | Complete |
| 50 Wes | stridge MS | Zyscovich Architects | Clancy & Theys | \$ | 20,458,442 | \$ | 43,556 | \$ | - | \$ | - | \$ | 3,000 | \$ | 40,556 | Complete |
| 51 Sou | thwood ES | Rhodes and Brito Architects | Wharton Smith | \$ | 1,381,936 | \$ | - | \$ | _ | \$ | - | Ś | - | \$ | - | Complete |
| 52 Lake | eville ES | Reynolds, Smith & Hills | Wharton Smith | \$ | 488,647 | \$ | - | Ś | _ | Ś | - | \$ | - | \$ | _ | Complete |
| | ewood ES | Reynolds, Smith & Hills | R.L. Burns | \$ | 368,128 | \$ | - | \$ | _ | \$ | - | \$ | - | \$ | - | Complete |
| 54 Zelly | wood ES | DLR Group | Balfour Beatty | \$ | 16,209,000 | \$ | - | \$ | - | \$ | - | \$ | - | \$ | - | Complete |
| 55 Mer | norial Middle | Schenkel Shultz | Balfour Beatty | \$ | 2,660 | \$ | - | \$ | - | \$ | - | \$ | - | \$ | - | Complete |
| 56 Cyp | ress Springs ES | Stottler Stagg | Walker & Company | \$ | 16,744,000 | \$ | - | \$ | - | \$ | - | \$ | - | \$ | - | Complete |
| | ceton ES | Rhodes and Brito Architects | Doster Constr | \$ | 17,755,369 | Ś | _ | Ś | _ | Ś | - | \$ | _ | \$ | - | Complete |
| | Phillips HS | C.T Hsu | J.A. Cummings | \$ | 65,565,136 | \$ | 1,004,864 | \$ | _ | Ś | 1.400 | Ś | 1,250 | \$ | 1,002,214 | Complete |
| | k Springs ES | BRPH Architects | Turner Construction | \$ | 15,721,496 | \$ | - | \$ | _ | Ś | - | \$ | - | \$ | - | Complete |
| 60 Alor | 1 0 | Rhodes and Brito Architects | Doster Constr | \$ | 11,641,264 | Ś | _ | \$ | - | \$ | - | \$ | - | \$ | _ | Complete |
| | ng Lake ES | BRPH Architects | Charles Perry | \$ | 14,051,417 | \$ | _ | \$ | _ | \$ | - | \$ | _ | \$ | _ | Complete |
| OI Spii | iig take 15 | DRITT Architects | Chanesterry | 7 | 14,031,417 | 7 | | 7 | | 7 | | 7 | | 7 | | Split Funded 2010 QSCB & |
| 62 Arb | or Ridge K8 | Schenkel Shultz | Mills Gilbaine | \$ | 4,476,568 | Ś | _ | Ś | _ | خ | _ | Ś | | Ś | | Sales Tax |
| | e River ES | C.T Hsu | J.A. Cummings | \$ | 13,148,115 | _ | 2,403 | \$ | - | Ś | | \$ | | \$ | 2,403 | Complete |
| OS LICCI | C MVCI LS | C.1 113u | J.A. Cummings | 7 | 13,140,113 | 7 | 2,403 | 7 | | 7 | | 7 | | 7 | 2,403 | Split Funded 2010 QSCB & |
| 64 Eccl | eston ES | Rhodes and Brito Architects | Williams Company | Ś | 3,800,094 | Ś | _ | Ś | _ | Ś | _ | Ś | | Ś | | Sales Tax |
| | eleration West | BRPH | T & G Constructors | \$ | 739,600 | | 14,100,400 | Υ | 114,393 | \$ | 5,687,670 | \$ | 5,482,953 | \$ | 2,815,385 | Construction |
| | igle Creek ES | Schenkel Shultz | Walbridge Aldinger | \$ | 121,824 | \$ | - | \$ | - | \$ | | \$ | - | \$ | - | Complete |
| | Ridge High | Schenkel Shultz | Wharton Smith | \$ | (122,586) | ' | - | \$ | | \$ | | \$ | | \$ | | Corrective work |
| | nmerich ES | Rhodes and Brito Architects | Welbro Bldg Corp. | \$ | 16,685,578 | | _ | \$ | - | \$ | _ | \$ | _ | \$ | _ | Complete |
| | caster ES | Rhodes and Brito Architects | Morganti Group | \$ | 16,592,755 | | _ | \$ | | \$ | | \$ | | \$ | | Complete |
| | okshire ES | Hunton Brady Architects | Skanska/JCB | \$ | 13,623,234 | \$ | - | \$ | | Ś | - | \$ | | \$ | | Complete |
| | e Silver ES | Song and Associates | Williams Company | \$ | 14,957,991 | \$ | - | \$ | | \$ | - | \$ | | \$ | | • |
| | Phillips Elementary | Zyscovich Architects | James Pirtle | \$ | 13,587,389 | \$ | - | \$ | <u> </u> | \$ | - | \$ | | \$ | <u> </u> | Complete Complete |
| 73 Oco | | BRPH Architects | McCree | \$ | 13,897,962 | \$ | - | \$ | <u> </u> | \$ | - | \$ | <u> </u> | \$ | | Complete |
| | PS Academic Center for | BRPH Architects | Miccree | Ş | 13,897,902 | Ş | - | Ş | | Ş | - | Ş | | Ş | - | Complete |
| 74 Exce | | Daker Derries | Williams Campany | \$ | FF 111 422 | ۲. | 1 001 930 | ċ | _ | Ś | 22,722 | Ś | 142 705 | \$ | 1,736,411 | Class sut |
| | e Weston ES | Baker Barrios BRPH Architects | Williams Company | \$ | 55,111,433 15,303,012 | | 1,901,839 25,954 | \$ | <u> </u> | \$ | | \$ | 142,705 | | 25,954 | Close-out Complete |
| | | BRPH Architects | McCree | \$ | 15,303,012 | \$ | | | | _ | - | | | \$ | 25,954 | |
| | st Orange Ninth GC erford ES | Starmer Ranaldi | McCree | \$ | 13,136,944 | \$ | - | \$ | - | \$ | - | \$ | - | \$ | <u> </u> | Complete/Incl as part of HS Complete |
| | ress Creek HS | C.T Hsu | Wharton Smith | \$ | 57,381,078 | \$ | 129,310 | \$ | | \$ | 46,163 | \$ | 32,082 | \$ | 51,065 | Complete |
| | eloch ES | BRPH Architects | McCree | \$ | 13,590,684 | \$ | 129,310 | \$ | | \$ | 46,163 | \$ | 32,082 | \$ | 51,005 | Complete |
| | e Whitney ES | Hunton Brady Architects | Charles Perry | \$ | 9,037,944 | \$ | 9,054 | \$ | | \$ | - | \$ | | \$ | 9,054 | Complete |
| | n Young ES | Schenkel Shultz | Walbridge Aldinger | | 12,830,100 | <u> </u> | 9,054 | \$ | | \$ | - | \$ | <u> </u> | \$ | , | • |
| | 1 Young ES Springs ES | Rhodes and Brito Architects | Williams Company | \$ | 16,914,908 | \$ | 14,846 | \$ | - | \$ | - | \$ | - | \$ | 14,846 | Complete Complete |
| 83 Evai | | Schenkel Shultz | Williams Company | \$ | 71,499,405 | \$ | 14,840 | \$ | <u> </u> | \$ | - | \$ | | \$ | 14,840 | Complete |
| 84 Love | | | McCree | \$ | 14,086,947 | \$ | - | \$ | | \$ | - | \$ | <u> </u> | \$ | | Complete |
| 84 Love | | Rhodes and Brito Architects | Welbro Bldg Corp. | \$ | 14,086,947 | | 6,712 | | <u> </u> | \$ | | \$ | <u> </u> | \$ | - 6 712 | |
| | • | Harvard Jolly Schenkel Shultz | Gilbane Building | \$ | 14,473,688 | \$ | | \$ | | \$ | | \$ | | \$ | | Complete |
| | eatley ES khart ES | | | \$ | | ' | - 4,057 | | - | \$ | - | \$ | - | \$ | 4.057 | Complete |
| | erside ES | Hunton Brady Architects | Morganti Group | | 15,868,995 | | | | - | \$ | | | 20.900 | _ | 4,057 | Complete |
| | | Harvard Jolly | Welbro Bldg Corp. | \$ | 15,467,271 | _ | 41,923 | _ | - | т | - | \$ | 29,800 | \$ | | Complete |
| 89 Dre | am Lake ES | Harvard Jolly | Charles Perry | \$ | 16,958,771 | \$ | 15,549 | > | - | \$ | - | \$ | 2,627 | \$ | 12,922 | Complete |

Sales Tax Referendum Projects and Expenditures/Commitments History to Date May 11th, 2020

| School Name | _ | | | | l | | | | | | | | | | | | |
|--|------|--------------------|-----------------------------|---------------------------------------|------|------------|----|------------|----------|------------|----|------------|----|------------|----------|---------------------------------------|--------------|
| School Name | | | | | Fisc | | | | | | | | | | | | |
| Section Page | | | | | | | FY | | | | | | | | | | |
| 17 Tangel Park ES | Prty | | | | | | | | | 20 Pre-Enc | | | | | | | |
| 92 Dover Shornes ES | | | <u>'</u> | · ' ' | _ | | | | · · | - | _ | | | | | · · · · · · · · · · · · · · · · · · · | ' |
| 93 Sally Nice ES | | | | , , , , , , , , , , , , , , , , , , , | _ | | | | · · | - | _ | | | | <u> </u> | · · · · · · · · · · · · · · · · · · · | ' |
| Section Processing Section Processing Section | | | | | _ | | _ | | | - | _ | | | | - | | |
| Second Content | | | | · · · · · · · · · · · · · · · · · · · | _ | | | | | - | \$ | 188,530 | \$ | , | \$ | · · · · · · · · · · · · · · · · · · · | |
| So Oak Hill ES | | | Rhodes and Brito Architects | Charles Perry | _ | 17,199,060 | | 464,940 | _ | - | _ | - | | 15,491 | - | 449,450 | Complete |
| Modes and Britos Architects Milliams Company S 14,000,246 S S S S Complete | | | | | _ | - | | - | <u> </u> | - | _ | - | | - | | - | |
| Section Harvard Jolly Williams Company \$ 3,847,927 \$ 2,382,073 \$ - \$ 181,108 \$ 159,001 \$ 2,041,763 \$ Compete | 96 | Oak Hill ES | BRPH Architects | Clancy & Theys | _ | 17,325,507 | \$ | 239,493 | \$ | - | \$ | - | | (243,974) | \$ | 483,467 | Complete |
| Second S | | | Rhodes and Brito Architects | Williams Company | _ | | \$ | - | | - | - | | \$ | | т . | - | Complete |
| 100 Corner Lake MS | 98 | Lake Como School | Harvard Jolly | Williams Company | | 35,427,927 | \$ | 2,382,073 | \$ | - | \$ | 181,108 | \$ | 159,201 | \$ | 2,041,763 | Close-out |
| 101 Ferr Creek ES | | | C.T Hsu | Wharton Smith | | | т | | _ | - | _ | | | | \$ | 928,398 | Complete |
| 102 Dock Lake ES SRPH Architects Williams Company S 19,108,415 S 506,585 S - S 17,790 S 18,835 S 469,940 Complete | | | C.T Hsu | Wharton Smith | | 15,696,575 | | 5,282,425 | _ | - | _ | 382,863 | _ | 2,653,580 | _ | 2,245,983 | Close-out |
| 103 Durrance ES | 101 | Fern Creek ES | | | \$ | - | \$ | - | \$ | - | \$ | - | \$ | - | \$ | - | |
| 104 Kaley ES | 102 | Rock Lake ES | BRPH Architects | Williams Company | | 19,108,415 | \$ | 506,585 | | - | \$ | 17,790 | \$ | 18,855 | \$ | 469,940 | Complete |
| 105 | 103 | Durrance ES | | | | - | \$ | - | \$ | - | \$ | - | \$ | - | \$ | - | |
| 106 Pine Hills ES BPH Architects Pirtle Construction S 2,0,312,00 S 1,209,000 S - S 74,201 S 146,608 S 988,791 Close-out | 104 | Kaley ES | | | \$ | - | \$ | - | \$ | - | \$ | - | \$ | - | \$ | - | |
| 107 | 105 | Union Park ES | Zyscovich Architects | Pirtle Construction | \$ | 18,941,048 | \$ | 1,008,952 | \$ | - | \$ | 149,844 | \$ | 72,968 | \$ | 786,140 | Close-out |
| 108 Southwest MS | 106 | Pine Hills ES | BRPH Architects | Pirtle Construction | \$ | 20,312,400 | \$ | 1,209,600 | \$ | - | \$ | 74,201 | \$ | 146,608 | \$ | 988,791 | Close-out |
| 109 Pine Castle ES | 107 | Hungerford Prep HS | | | \$ | - | \$ | - | \$ | - | \$ | - | \$ | - | \$ | - | |
| 110 Mashington Shores PLC C.T. Hsu Core Construction \$ 2,910,523 \$ 687,477 \$ - \$ 5.00 \$ 4,900 \$ 682,077 Complete | 108 | Southwest MS | C.T Hsu | Walker & Company | \$ | 5,245,841 | \$ | 19,522,007 | \$ | 26,656 | \$ | 6,028,628 | \$ | 10,368,178 | \$ | 3,098,546 | Construction |
| 111 Lake George ES | 109 | Pine Castle ES | | | \$ | - | \$ | - | \$ | - | \$ | - | \$ | - | \$ | - | |
| 112 Cherokee Except | | | C.T Hsu | Core Construction | | 2,910,523 | \$ | | | - | \$ | | \$ | 4,900 | \$ | 682,077 | Complete |
| 131 Magnolia School Harvard Jolly CPP \$ 2,524,610 \$ 45,075,390 \$ 114,638 \$ 25,503,401 \$ 12,920,179 \$ 6,537,172 Construction | 111 | Lake George ES | Hunton Brady Architects | Core Construction | \$ | 8,568,443 | \$ | 4,447,557 | \$ | - | \$ | 472,418 | \$ | 2,029,863 | \$ | 1,945,277 | Close-out |
| 144 Molile Ray ES Rhodes and Brito Architects Firtle Construction \$ 16,677,717 \$ 398,283 \$ \$ \$ \$ 16,629 \$ 4,322 \$ 377,332 Complete | 112 | Cherokee Except | | | | 23,797 | \$ | - | | - | \$ | - | \$ | - | \$ | - | |
| 115 Silver Star Center | 113 | Magnolia School | Harvard Jolly | CPPI | \$ | 2,524,610 | \$ | 45,075,390 | \$ | 114,638 | \$ | 25,503,401 | \$ | 12,920,179 | \$ | 6,537,172 | Construction |
| 116 Sunrise ES Hunton Brady Architects Core Construction S 8,578,996 S 4,607,004 S - S 527,803 S 2,293,375 S 1,785,826 Close-out | 114 | Mollie Ray ES | Rhodes and Brito Architects | Pirtle Construction | \$ | 16,677,717 | \$ | 398,283 | \$ | - | \$ | 16,629 | \$ | 4,322 | \$ | 377,332 | Complete |
| 117 | 115 | Silver Star Center | | | \$ | - | \$ | - | \$ | - | \$ | - | \$ | - | \$ | - | |
| 118 Lake Gem ES Hunton Brady Architects Wharton Smith \$ 11,724,080 \$ 4,646,920 \$ - \$ 178,611 \$ 2,863,166 \$ 1,605,143 Close-out | 116 | Sunrise ES | Hunton Brady Architects | Core Construction | \$ | 8,578,996 | \$ | 4,607,004 | \$ | - | \$ | 527,803 | \$ | 2,293,375 | \$ | 1,785,826 | Close-out |
| 119 Deerwood ES Schenkel Shultz Pirtle Construction \$ 19,421,379 \$ 2,917,121 \$ 9,518 \$ 401,725 \$ 1,502,038 \$ 1,003,841 Close-out | 117 | Ivey Lane ES | Harvard Jolly | Gilbane Building | \$ | 16,808,184 | \$ | 443,816 | \$ | - | \$ | 15 | \$ | (7,570) | \$ | 451,371 | Complete |
| 120 Pershing School Zyscovich Architects Williams Company \$ 32,827,494 \$ 6,779,506 \$ - \$ 89,179 \$ 2,800,703 \$ 3,289,623 Close-out | 118 | Lake Gem ES | Hunton Brady Architects | Wharton Smith | \$ | 11,724,080 | \$ | 4,646,920 | \$ | - | \$ | 178,611 | \$ | 2,863,166 | \$ | 1,605,143 | Close-out |
| 121 Rolling Hills ES Zyscovich Architects Pirtle Construction \$ 1,157,249 \$ 18,942,751 \$ 71,065 \$ 6,230,124 \$ 11,383,143 \$ 1,258,418 Construction 122 Meadow Woods ES Schenkel Shultz Welbro Bldg Corp. \$ 18,550,626 \$ 270,374 \$ - \$ 66 \$ 17,848 \$ 252,460 Complete 123 Ventura ES Schenkel Shultz Turner Construction \$ 23,715,425 \$ 995,576 \$ - \$ 82,757 \$ 27,618 \$ 885,200 Close-out 124 Frangus ES BRPH Architects Williams Company \$ 21,878,433 \$ 1,055,567 \$ - \$ \$ 73,381 \$ 160,591 \$ 821,596 Close-out 125 Winegard ES Schenkel Shultz Williams Company \$ 1,094,130 \$ 21,995,870 \$ 3,059 \$ 8,158,006 \$ 12,041,297 \$ 1,793,507 Construction 126 Clarcona ES \$ - \$ \$ - \$ \$ - \$ \$ - \$ \$ - \$ \$ - \$ \$ - \$ \$ - \$ \$ - \$ \$ - \$ \$ - \$ \$ - \$ \$ \$ 1,793,507 Construction 126 Clarcona ES Schenkel Shultz Clancy & Theys \$ 16,716,559 \$ 753,945 \$ - \$ \$ 80,605 \$ 190,813 \$ 482,527 Close-out 128 Pinar ES Schenkel Shultz R.L. Burns \$ 1,221,369 \$ 18,786,631 \$ 63,490 \$ 5,574,072 \$ 11,720,298 \$ 1,428,772 Construction 129 Hungerford ES Schenkel Shultz Johnson Laux \$ 15,458,885 \$ 5,763,115 \$ - \$ \$ 1,364,096 \$ (498,804) \$ 4,897,822 Close-out 130 Hidden Oaks ES Harvard Jolly Core Construction \$ 18,046,537 \$ 729,463 \$ - \$ \$ 1,364,096 \$ 63,558 \$ 544,379 Close-out 131 Gateway Except \$ - \$ \$ - \$ \$ - \$ \$ - \$ \$ - \$ \$ - \$ \$ - \$ \$ - \$ \$ - \$ \$ \$ 1,364,096 \$ 4,132,36 Construction 133 Mid Florida Tech \$ 401,608 \$ 5,848,392 \$ - \$ \$ 1,364,0752 \$ 1,595,109 \$ 4,113,236 Construction 133 Mid Florida Tech \$ 401,608 \$ 5,848,392 \$ - \$ \$ 1,364,0752 \$ 1,595,109 \$ 4,113,236 Construction 133 Mid Florida Tech \$ 401,608 \$ 5,848,392 \$ - \$ \$ 1,584,892 \$ - \$ \$ 5,774,995 Planning \$ 1,000,000 \$ 1,000,000 \$ 1,000,000 \$ 1,000,000 \$ 1,000,000 \$ 1,000,000 \$ 1,000,000 \$ 1,000,000 \$ 1,000,000 \$ 1,000,000 \$ 1,000,000 \$ 1,000,000 | 119 | Deerwood ES | Schenkel Shultz | Pirtle Construction | \$ | 19,421,379 | \$ | 2,917,121 | \$ | 9,518 | \$ | 401,725 | \$ | 1,502,038 | \$ | 1,003,841 | Close-out |
| 122 Meadow Woods ES Schenkel Shultz Welbro Bldg Corp. \$ 18,550,626 \$ 270,374 \$ - \$ 66 \$ 17,848 \$ 252,460 Complete | 120 | Pershing School | Zyscovich Architects | Williams Company | \$ | 32,827,494 | \$ | 6,179,506 | \$ | - | \$ | 89,179 | \$ | 2,800,703 | \$ | 3,289,623 | Close-out |
| 123 Ventura ES Schenkel Shultz Turner Construction \$ 23,715,425 \$ 995,576 \$ - \$ 82,757 \$ 27,618 \$ 885,200 Close-out 124 Frangus ES BRPH Architects Williams Company \$ 21,878,433 \$ 1,055,567 \$ - \$ 73,381 \$ 160,591 \$ 821,596 Close-out 125 Winegard ES Schenkel Shultz Williams Company \$ 1,094,130 \$ 21,995,870 \$ 3,059 \$ 8,158,006 \$ 12,041,297 \$ 1,793,507 Construction 126 Clarcona ES Schenkel Shultz Clancy & Theys \$ 16,716,559 \$ 753,945 \$ - \$ 80,605 \$ 190,813 \$ 482,527 Close-out 128 Pinar ES Schenkel Shultz R.L. Burns \$ 1,221,369 \$ 18,786,631 \$ 63,490 \$ 5,574,072 \$ 11,720,298 \$ 1,428,772 Construction 129 Hungerford ES Schenkel Shultz Johnson Laux \$ 15,458,885 \$ 5,763,115 \$ - \$ 1,364,096 \$ (498,804) \$ 4,897,822 Close-out 130 Hidden Oaks ES Harvard Jolly Core Construction \$ 18,046,537 \$ 729,463 \$ - \$ 12,1526 \$ 63,558 \$ 544,379 Close-out 131 Gateway Except S - \$ - \$ - \$ - \$ - \$ - \$ - \$ - \$ - \$ - | 121 | Rolling Hills ES | Zyscovich Architects | Pirtle Construction | \$ | 1,157,249 | \$ | 18,942,751 | \$ | 71,065 | \$ | 6,230,124 | \$ | 11,383,143 | \$ | 1,258,418 | Construction |
| 124 Frangus ES BRPH Architects Williams Company \$ 21,878,433 \$ 1,055,567 \$ - \$ 73,381 \$ 160,591 \$ 821,596 Close-out | 122 | Meadow Woods ES | Schenkel Shultz | Welbro Bldg Corp. | \$ | 18,550,626 | \$ | 270,374 | \$ | - | \$ | 66 | \$ | 17,848 | \$ | 252,460 | Complete |
| 125 Winegard ES Schenkel Shultz Williams Company \$ 1,094,130 \$ 21,995,870 \$ 3,059 \$ 8,158,006 \$ 12,041,297 \$ 1,793,507 Construction 126 Clarcona ES | 123 | Ventura ES | Schenkel Shultz | Turner Construction | \$ | 23,715,425 | \$ | 995,576 | \$ | - | \$ | 82,757 | \$ | 27,618 | \$ | 885,200 | Close-out |
| 125 Winegard ES Schenkel Shultz Williams Company \$ 1,094,130 \$ 21,995,870 \$ 3,059 \$ 8,158,006 \$ 12,041,297 \$ 1,793,507 Construction 126 Clarcona ES Schenkel Shultz Clancy & Theys \$ 16,716,559 \$ 753,945 \$ - \$ 80,605 \$ 190,813 \$ 482,527 Close-out 128 Pinar ES Schenkel Shultz R.L. Burns \$ 1,221,369 \$ 18,786,631 \$ 63,490 \$ 5,574,072 \$ 11,720,298 \$ 1,428,772 Construction 129 Hungerford ES Schenkel Shultz Johnson Laux \$ 15,458,885 \$ 5,763,115 \$ - \$ 1,364,096 \$ (498,804) \$ 4,897,822 Close-out 130 Hidden Oaks ES Harvard Jolly Core Construction \$ 18,046,537 \$ 729,463 \$ - \$ 121,526 \$ 63,558 \$ 544,379 Close-out 131 Gateway Except \$ - \$ - \$ - \$ - \$ - \$ - \$ - \$ - \$ - \$ - \$ - \$ - \$ - \$ - \$ - \$ - | 124 | Frangus ES | BRPH Architects | Williams Company | \$ | 21,878,433 | \$ | 1,055,567 | \$ | - | \$ | 73,381 | \$ | 160,591 | \$ | 821,596 | Close-out |
| Maxey ES Schenkel Shultz Clancy & Theys \$ 16,716,559 \$ 753,945 \$ - \$ 80,605 \$ 190,813 \$ 482,527 Close-out | 125 | Winegard ES | | | \$ | 1,094,130 | \$ | 21,995,870 | \$ | 3,059 | \$ | 8,158,006 | \$ | 12,041,297 | \$ | 1,793,507 | Construction |
| 128 Pinar ES Schenkel Shultz R.L. Burns \$ 1,221,369 \$ 18,786,631 \$ 63,490 \$ 5,574,072 \$ 11,720,298 \$ 1,428,772 Construction 129 Hungerford ES Schenkel Shultz Johnson Laux \$ 15,458,885 \$ 5,763,115 \$ - \$ 1,364,096 \$ (498,804) \$ 4,897,822 Close-out 130 Hidden Oaks ES Harvard Jolly Core Construction \$ 18,046,537 \$ 729,463 \$ - \$ 121,526 \$ 63,558 \$ 544,379 Close-out 131 Gateway Except \$ - \$ - \$ - \$ - \$ - \$ - \$ - \$ - \$ - \$ | 126 | Clarcona ES | | | \$ | - | \$ | - | \$ | - | \$ | - | \$ | - | \$ | - | |
| 128 Pinar ES Schenkel Shultz R.L. Burns \$ 1,221,369 \$ 18,786,631 \$ 63,490 \$ 5,574,072 \$ 11,720,298 \$ 1,428,772 Construction 129 Hungerford ES Schenkel Shultz Johnson Laux \$ 15,458,885 \$ 5,763,115 \$ - \$ 1,364,096 \$ (498,804) \$ 4,897,822 Close-out 130 Hidden Oaks ES Harvard Jolly Core Construction \$ 18,046,537 \$ 729,463 \$ - \$ 121,526 \$ 63,558 \$ 544,379 Close-out 131 Gateway Except \$ - \$ - \$ - \$ - \$ - \$ - \$ - \$ - \$ - \$ | 127 | Maxey ES | Schenkel Shultz | Clancy & Theys | \$ | 16,716,559 | \$ | 753,945 | \$ | - | \$ | 80,605 | \$ | 190,813 | \$ | 482,527 | Close-out |
| Gilbane Building/ Johnson Laux \$ 15,458,885 \$ 5,763,115 \$ - \$ 1,364,096 \$ (498,804) \$ 4,897,822 Close-out \$ 130 Hidden Oaks ES Harvard Jolly Core Construction \$ 18,046,537 \$ 729,463 \$ - \$ 121,526 \$ 63,558 \$ 544,379 Close-out \$ 131 Gateway Except \$ - \$ - \$ - \$ - \$ - \$ - \$ - \$ - \$ - \$ | | • | Schenkel Shultz | | | | \$ | | _ | 63,490 | \$ | 5,574,072 | \$ | 11,720,298 | \$ | 1,428,772 | Construction |
| 130 Hidden Oaks ES Harvard Jolly Core Construction \$ 18,046,537 \$ 729,463 \$ - \$ 121,526 \$ 63,558 \$ 544,379 Close-out 131 Gateway Except \$ -< | | | | | | * | | • | | | | - | | | | • | |
| 130 Hidden Oaks ES Harvard Jolly Core Construction \$ 18,046,537 \$ 729,463 \$ - \$ 121,526 \$ 63,558 \$ 544,379 Close-out 131 Gateway Except \$ -< | 129 | Hungerford ES | Schenkel Shultz | Johnson Laux | \$ | 15,458,885 | \$ | 5,763,115 | \$ | - | \$ | 1,364,096 | \$ | (498,804) | \$ | 4,897,822 | Close-out |
| 131 Gateway Except \$ - \$ - \$ - \$ - \$ - \$ - \$ - \$ 132 Meadow Woods MS C.T Hsu Wharton Smith \$ 777,414 \$ 22,076,586 \$ 27,489 \$ 16,340,752 \$ 1,595,109 \$ 4,113,236 Construction 133 Mid Florida Tech \$ 401,608 \$ 5,848,392 \$ - \$ - \$ 50,438 \$ 5,797,953 Planning | | | | | _ | | | | _ | - | \$ | | _ | | _ | | |
| 132 Meadow Woods MS C.T Hsu Wharton Smith \$ 777,414 \$ 22,076,586 \$ 27,489 \$ 16,340,752 \$ 1,595,109 \$ 4,113,236 Construction 133 Mid Florida Tech \$ 401,608 \$ 5,848,392 \$ - \$ - \$ 50,438 \$ 5,797,953 Planning | | | | | | - | | - | | - | \$ | - | | • | | - | |
| 133 Mid Florida Tech \$ 401,608 \$ 5,848,392 \$ - \$ - \$ 50,438 \$ 5,797,953 Planning | | | C.T Hsu | Wharton Smith | | 777,414 | | 22,076,586 | | 27,489 | _ | 16,340,752 | | 1,595,109 | <u> </u> | 4,113,236 | Construction |
| | | | | | | | | | | - | _ | | _ | | - | | |
| | | | DLR Group | Wharton Smith | | | \$ | | - | - | \$ | 2,244,416 | \$ | , | \$ | | |

Sales Tax Referendum Projects and Expenditures/Commitments History to Date May 11th, 2020

| | | | | Fise | cal Years 2003- | | | | | | | | | | | |
|------|---------------------------------|-----------------------------|---------------------|------|-----------------|----------|---------------|-----|------------|----|-------------|----|-------------|----|-------------|------------------------|
| | | | | | 2019 | FY | /2020 Current | | | | | | | | | |
| Prty | | Architect | Contractor | E | xpenditures | | Budget | | 20 Pre-Enc | | 20 Enc | | 20 Exp | | Balance | Project Status |
| | Winter Park Tech | | | \$ | 151,587 | - | 2,848,413 | _ | - | \$ | 20,266 | _ | 65,317 | \$ | | Planning |
| 136 | Orlando Tech | Harvard Jolly | Gilbane Building | \$ | 124,942 | | 4,375,058 | \$ | - | \$ | 1,535,702 | \$ | 359,459 | \$ | 2,479,897 | Design |
| | Wekiva HS | Schenkel Shultz | Skanska/JCB | \$ | 64,243,219 | • • | - | \$ | - | \$ | - | \$ | - | \$ | - | Complete |
| | Colonial HS | Schenkel Shultz | Gilbane Building | \$ | 11,280,889 | \$ | 5,719,111 | | - | \$ | | \$ | 2,481,577 | \$ | 1,902,734 | Close-out |
| | Boone HS | BRPH Architects/Schenkel | Williams Company | \$ | 12,159,782 | \$ | 18,840,218 | | 16,024 | \$ | | \$ | 7,923,661 | \$ | 5,690,178 | Close-out/Construction |
| | 43-E-SE-2 | Rhodes and Brito Architects | Pirtle Construction | \$ | - | \$ | 24,340,000 | \$ | 24,117 | \$ | 423,095 | | 534,623 | \$ | 23,358,166 | Design |
| | 90-K8-N-7 | Zyscovich Architects | | \$ | - | \$ | 3,000,000 | \$ | - | \$ | 1,520,527 | \$ | 36,944 | \$ | 1,442,530 | |
| | 113-H-W-4 | Schenkel Shultz | Wharton Smith | \$ | - | \$ | 74,710,022 | \$ | - | \$ | 51,337,762 | \$ | 2,516,014 | \$ | 20,856,246 | Construction |
| | Lakeview MS (Group 3) | | | | | \$ | 250,000 | \$ | - | \$ | - | \$ | - | \$ | 250,000 | |
| | Winter Park HS (Group 3) | | | | | \$ | 500,000 | \$ | - | \$ | - | \$ | - | \$ | 500,000 | |
| | Howard MS (Group 3) | | | | | \$ | 250,000 | \$ | - | \$ | - | \$ | - | \$ | 250,000 | |
| | Three Points ES (Group 3) | | | | | \$ | 150,000 | \$ | - | \$ | - | \$ | - | \$ | 150,000 | |
| | D/W Capital | | | \$ | 1,326,700 | \$ | - | \$ | - | \$ | - | \$ | - | \$ | - | |
| | Sub-Total/Bldg & FF&E | | | \$ | 1,951,954,662 | | 356,031,243 | \$ | 470,448 | \$ | 141,911,432 | \$ | 94,919,098 | \$ | 118,730,266 | |
| | Site Acquisition/Land related | | | | | | | | | | | | | | | |
| | OCPS Academic Center for | | | | | | | | | | | | | | | |
| | Excellence | | | \$ | 9,907,680 | \$ | 321,202 | \$ | - | \$ | 2,908 | \$ | 309,968 | \$ | 8,327 | |
| | Apopka Elementary School | | | \$ | 888 | \$ | - | \$ | - | \$ | - | \$ | - | \$ | - | |
| | Apopka High | | | \$ | 523,736 | \$ | - | \$ | - | \$ | - | \$ | - | \$ | - | |
| | Brookshire ES | | | \$ | 1,088 | \$ | - | \$ | - | \$ | - | \$ | - | \$ | - | |
| | Columbia Elementary | | | \$ | 403,330 | \$ | - | \$ | - | \$ | - | \$ | - | \$ | - | |
| | Cypress Springs ES | | | \$ | 9,146 | | - | \$ | - | \$ | - | \$ | - | \$ | - | |
| | Dover Shores ES | | | \$ | 4,417 | \$ | - | \$ | - | \$ | - | \$ | - | \$ | - | |
| | Edgewater High | | | Ś | 698,939 | Ś | - | \$ | - | Ś | - | \$ | _ | \$ | - | |
| | Evans High Expansion | | | \$ | 20,247,104 | Ś | 776 | \$ | - | Ś | - | \$ | _ | \$ | 776 | |
| | Gotha Middle | | | \$ | 69,302 | Ś | - | \$ | - | \$ | - | \$ | _ | \$ | _ | |
| | Lake Como School | | | \$ | 3,080 | \$ | 9,388 | | - | \$ | - | \$ | 9,388 | \$ | - | |
| | Lake Weston ES | | | \$ | 65,628 | | 560 | _ | _ | \$ | _ | \$ | _ | Ś | 560 | |
| | Lovell ES | | | Ś | 22,015 | _ | - | Ś | - | Ś | - | \$ | _ | Ś | - | |
| | Maxey ES | | | \$ | 2,018,281 | • • | 970 | т . | - | Ś | _ | \$ | 970 | \$ | - | |
| | Orlo Vista Elementary | | | \$ | 177,057 | \$ | - | \$ | - | Ś | _ | \$ | - | \$ | - | |
| | Ocoee ES | | | \$ | 1,227,086 | \$ | _ | \$ | _ | \$ | - | \$ | _ | \$ | - | |
| | Pershing School | | | \$ | 2,464,179 | <u> </u> | 1,783 | \$ | _ | \$ | _ | \$ | _ | \$ | 1,783 | |
| | Rock Lake ES | | | \$ | 4,131 | \$ | 1,170 | _ | _ | \$ | - | \$ | 1,170 | \$ | | |
| | Rolling Hills ES | | | \$ | 159,950 | | - | \$ | - | \$ | - | \$ | - | \$ | - | |
| | Walker Middle | <u> </u> | | \$ | 78,249 | - | _ | \$ | _ | \$ | _ | \$ | - | \$ | | |
| | Wheatley ES | | | Ś | 3,200 | | | \$ | - | Ś | | \$ | | \$ | | |
| | Wekiva HS | | | \$ | 4,677,247 | · · | | \$ | | \$ | | \$ | | \$ | | |
| | Windy Ridge K-8 | | | Ś | 2,500 | \$ | - | \$ | | Ś | - | \$ | - | \$ | | |
| | Site Acquisition | | | \$ | 2,300 | \$ | 955,492 | т . | - | \$ | | \$ | <u> </u> | \$ | 955,492 | |
| | Sub-Total/Land | | | \$ | 42,768,234 | \$ | 1,291,342 | _ | - | \$ | 2,908 | \$ | 321,496 | \$ | 966,939 | |
| | Capital Renewal | | | Ś | 656,228,900 | | 37,533,500 | į | - | \$ | 2,908 | \$ | 37,533,500 | \$ | 900,939 | |
| | Debt 09/10 Sales Tax to QSCB | | | \$ | 59,256,330 | | 37,333,300 | \$ | - | \$ | - | \$ | - | \$ | - | |
| | Functional Equity | | | \$ | 33,230,330 | \$ | 10,000,000 | т . | <u> </u> | \$ | - | \$ | - | \$ | 10,000,000 | |
| | Digital Curriculum (Sales Tax C | Only) | | \$ | 103,155,763 | т — | 61,115,105 | _ | 829,834 | \$ | | \$ | 19,556,946 | \$ | 19,070,331 | |
| | Grand Total | /iiiyj | | т . | | | | _ | • | | 163,572,334 | | 152,331,040 | | | |
| | שומום וטומו | | | \$ | 2,813,363,889 | 1 > | 465,971,190 | 2 | 1,300,282 | 2 | 103,5/2,334 | > | 152,331,040 | 2 | 148,767,535 | |

New Schools, Additions and Replacements Funded from COPS, IMPACT, CLASS SIZE, QSCB and SIT May 11th, 2020

Project History from FY2002 to Present

| Project n | istory irom | FY2002 to Preser | ıı | | | | | | | | | | | | | | | |
|--------------------------|---------------|------------------|-----------------|---------------------|----------|---------------------|----------|------------|--------------|-------|-----|------------|----|------------|----|------------|----------------------|----------------|
| | Project | | | | | Years 2003- 2019 | FY2020 |) Current | | | | | | | | | Year Scheduled to | |
| School Name | Type | Funding | Architect | Contractor | Exp | enditures | Bu | dget | 20 Pre- | Enc | | 20 Enc | 2 | 20 Exp | | Balance | Open | Project Status |
| | | | | | | Projec | ts In Pr | ogress | | | • | | | | - | | | |
| 30-E-SE-3 | New School | Impact | | | \$ | - | \$ | 250,000 | \$ 1 | 4,427 | \$ | 29,203 | \$ | 350 | \$ | 206,021 | 2022 | Planning |
| 65-M-W-4 | New School | Impact | | | \$ | - | \$ | 350,000 | \$ | - | \$ | - | \$ | - | \$ | 350,000 | 2023 | |
| 68-M-SE-2 | New School | Impact | | | \$ | - | \$ | 350,000 | \$ | - | \$ | - | \$ | - | \$ | 350,000 | 2023 | |
| | | Impact/Property | | | | | ١. | | | | ١. | | | | | | | |
| 80-H-SW-4 | New School | Tax/Local | Schenkel Shultz | Pirtle Construction | - | 2,045,502 | | 5,594,498 | \$ 2 | 0,553 | \$ | 67,801,422 | _ | 23,510,312 | \$ | 15,262,211 | 2021 | Construction |
| 89-E-W-4 | New School | Impact | | | \$ | - | \$ | 250,000 | \$ | - | \$ | - | \$ | 469 | \$ | 249,531 | 2022 | Planning |
| | | Impact/Sales | | | _ | | | | | | | | _ | | | | | |
| 113-H-W-4 | New School | Tax/Local | Schenkel Shultz | Wharton Smith | \$ | 1,736,020 | | , , | \$ | - | \$ | 21,198,389 | \$ | 11,093,668 | \$ | 2,209,901 | 2021 | Construction |
| 118-E-SW-5 | New School | Impact | | | \$ | 108,750 | \$ 24 | 1,276,250 | \$ | - | \$ | 350 | \$ | 25,864 | \$ | 24,250,036 | 2021 | Planning |
| 132-M-W-4 | New School | Impact/Local | Hunton Brady | Welbro Bldg Corp. | Ś | _ | Ś | 3,000,000 | Ś | _ | Ś | 1,183,079 | Ś | 290,678 | Ś | 1,526,243 | 2022 | Design |
| Audubon Park School | New School | Impact/Local | Baker Barrios | Welbro Bldg Corp. | | 38,164,893 | | | \$ | _ | Ś | | \$ | 224,521 | \$ | 252,212 | 2018 | Close-out |
| Castleview ES | New School | Impact | BRPH | CPPI | Ś | 20,292,826 | | 2,432,174 | Ś | - | Ś | | \$ | 1,361,203 | Ś | 786,819 | 2019 | Close-out |
| Custierier Es | THE W SELLOOF | pace | 211111 | G | Ť | 20,232,020 | Ÿ | 2, 102,17 | Υ | | 7 | 201,132 | Ψ | 1,501,205 | Ψ | 700,023 | 2013 | 0.000 000 |
| Deerwood ES | Compreh | Local Sources | Schenkel Shultz | Pirtle Construction | \$ | 22,500 | \$ | - | \$ | - | \$ | - | \$ | - | \$ | - | 2019 | Close-out |
| Horizon West MS | New School | Impact/Local | Harvard Jolly | Wharton Smith | \$ | 32,195,271 | \$ | 5,488,729 | \$ | 20 | \$ | 868,203 | \$ | 2,684,531 | \$ | 1,935,975 | 2019 | Close-out |
| | | | • | Gilbane | | | | | | | | | | | | | | |
| | | | | Building/Johnson | | | | | | | | | | | | | | |
| Hungerford ES | Compreh | General Fund | Schenkel Shultz | Laux | \$ | 1,300,000 | \$ | - | \$ | - | \$ | - | \$ | - | \$ | - | 2019 | Close-out |
| Maxey ES | Replacement | Local Sources | Schenkel Shultz | Clancy & Theys | \$ | 29,496 | \$ | - | \$ | - | \$ | - | \$ | - | \$ | - | 2018 | Close-out |
| OCPS Academic Center for | | | | | | | | | | | | | | | | | | |
| Excellence | New School | Local Sources | Baker Barrios | Williams Company | \$ | 4,087,346 | \$ | - | \$ | - | \$ | - | \$ | - | \$ | - | 2017 | Close-out |
| | | | | Walker & | | | | | | | ١. | | | | | | | |
| Southwest MS | Compreh | Local Sources | C.T Hsu | Company | \$ | 176,152 | | - | \$ | - | \$ | | \$ | - | \$ | - | 2020 | Construction |
| Summerlake ES | New School | Impact/Local | Rhodes & Brito | OHL | \$ | 710,470 | \$ 23 | 3,579,530 | \$ | 9,437 | \$ | 8,022,333 | \$ | 13,000,378 | \$ | 2,547,382 | 2020 | Construction |
| Sunshine ES | New School | Impact/ Local | Rhodes & Brito | Core Construction | \$ | 1,438,805 | \$ 22 | 2,851,195 | \$ 145 | ,489 | \$ | 7,283,631 | \$ | 13,995,952 | \$ | 1,426,122 | 2020 | Construction |
| | | | | | | | | | | | | | | | | | | |
| Timber Springs MS | New School | Impact | Hunton Brady | Pirtle Construction | \$ | 35,807,848 | \$ | 1,190,152 | \$ | - | \$ | 552,725 | \$ | 174,794 | \$ | 462,634 | 2017 | Close-out |
| Vista Pointe ES | New School | Impact | Rhodes & Brito | CPPI | \$ | 494,114 | \$ 25 | 5,034,886 | \$ 5 | 6,254 | \$ | 9,596,844 | \$ | 13,996,326 | \$ | 1,385,463 | 2020 | Construction |
| Water Spring ES | New School | Impact/Local | Schonkol Shultz | Welbro Bldg Corp. | ¢ | 18,501,449 | ć | 3,904,551 | ¢ | _ | \$ | 80,431 | \$ | 2,314,697 | Ś | 1,509,424 | 2019 | Close-out |
| TYTALCI SPITING LS | THENY JUILUUI | iiipact/Lucai | SCHEIREI SHUILZ | **Cibio blug Colp. | 1 7 | 10,301,443 | l 7 | J,JU7,JJI | 7 | - 1 | 7 | 00,431 | 7 | دری±+,UJ/ | ب | 1,505,424 | 2013 | Ciose-out |
| | | | | Site Ac | quisitio | on and Rela | ted Cos | ts for Pro | jects in | Progr | ess | | | | | | | |
| 80-H-SW-4 | New School | Impact | Schenkel Shultz | | \$ | 24,950,902 | \$ | 5,000 | | - | \$ | - | \$ | 460 | | 4,540 | 2021 | Construction |
| 89-E-W-4 | New School | Impact | | | | | \$ | 475 | | | \$ | | \$ | 475 | | - | 2022 | Planning |
| 83-E-SE-3 | New School | Impact | Rhodes & Brito | CPPI | \$ | 7,886,178 | | - | \$ | | \$ | | \$ | - | \$ | - | 2020 | Construction |
| 113-H-W-4 | New School | Impact/Sales Tax | Schenkel Shultz | Wharton Smith | \$ | - | \$ | 4,794 | \$ | - | \$ | 2,065 | \$ | 2,729 | \$ | - | 2021 | Construction |
| Sunchina ES | Now School | lmnact | Phodos & Prito | Coro Construction | Ś | 0 255 145 | Ś | 1,129,940 | Ś | _ | Ś | _ | Ś | Γ0 | \$ | 1,129,890 | 2020 | Construction |
| Sunshine ES | New School | Impact | Rhodes & Brito | Core Construction | Þ | 8,355,145 | ٠ | 1,129,940 | Ş | - | Þ | - | ş | 50 | Ş | 1,129,890 | 2020 | Construction |
| Timber Springs MS | New School | Impact | Hunton Brady | Pirtle Construction | \$ | 1,134,507 | \$ | 4,020 | \$ | - | \$ | - | \$ | - | \$ | 4,020 | 2017 | Close-out |



New Schools, Additions and Replacements Funded from COPS, IMPACT, CLASS SIZE, QSCB and SIT May 11th, 2020

Project History from FY2002 to Present

| Project | nistory irom | FY2002 to Presei | 11 | | | | | | | | | | | | |
|----------------------|-----------------|-------------------|------------------|---------------------|-----|-------------------------------------|--------------------------|------------|------------|--------|-----------|------|---------|------------------------------|----------------|
| School Name | Project Type | Funding | Architect | Contractor | | l Years 2003- 2019 penditures | FY2020 Current Budget | 20 Pre-Enc | | 20 Enc | 20 Exp | Ba | lance | Year Scheduled to Open | Project Status |
| | - | | | | | | | | | | | | | ' ' ' | |
| | | | | | | Comp | leted Projects | | | | | | | | |
| | | 05 | | | | · | 1 | | | | | | | | |
| | | COPS/Impact/Loca | | | | | | | | | | | | | |
| Andover ES | New School | i | Schenkel Shultz | Walker & Co. | \$ | 13,610,509 | \$ - | \$ - | \$ | - | \$ - | \$ | _ | 2005 | |
| Apopka ES Addn | Addition | SIT | McCree/Design | McCree | \$ | 5,008,744 | | \$ - | \$ | - | \$ - | \$ | - | 2007 | |
| Apopka HS | Replace. | 07COPS/CIT | Schenkel Shultz | Skanska/JCB | \$ | 86,969,212 | \$ - | \$ - | \$ | = | \$ - | \$ | _ | 2010 | |
| | | 2010 QSCB/Sales | | , | | | | | | | | | | | |
| Arbor Ridge | Compreh | Tax | Schenkel Shultz | Mills Gilbaine | \$ | 12,118,553 | \$ - | \$ - | \$ | - | \$ - | \$ | _ | 2014 | |
| Avalon Center for | · | | Reynolds, Smith | Avalon Park | | | | | | | | | | | |
| Technical Excellence | New School | 07 COPS | and Hills | Foundation | \$ | 16,439,424 | \$ - | \$ - | \$ | - | \$ - | \$ | _ | 2007 | |
| Avalon MS | New School | Class Size | Developer/jBeat | Williams Constr. | \$ | 31,051,638 | | \$ - | \$ | - | \$ - | \$ | - | 2006 | |
| Baldwin Park ES | New School | 07 COPS | Schenkel Shultz | Balfour Beatty | \$ | 16,246,507 | | \$ - | \$ | - | \$ - | \$ | - | 2007 | |
| | | | | , | | | | | | | | | | | |
| Bay Lake ES | New School | Impact | Schenkel Shultz | Pirtle Construction | \$ | 17,917,613 | \$ 6,520 | \$ - | \$ | - | \$ - | \$ | 6,520 | 2016 | |
| Bridgewater MS | New School | Impact | Schenkel Shultz | Skanska/JCB | Ś | 32,320,222 | | \$ - | Ś | - | \$ - | Ś | | 2007 | |
| Castle Creek ES | New School | 06 COPS | Schenkel Shultz | PPI/ACE | \$ | 17,110,375 | | \$ - | \$ | - | \$ - | \$ | - | 2006 | |
| Chickasaw ES | Addition | Class Size | Design Build | McCree | \$ | 5,137,135 | \$ - | \$ - | \$ | - | \$ - | \$ | - | 2007 | |
| Cypress Creek HS | Compreh | Local Sources | C.T Hsu | Wharton Smith | \$ | 172,407 | \$ - | \$ - | \$ | - | \$ - | \$ | - | 2016 | |
| Eagle Creek ES | New School | Impact/Local | Schenkel Shultz | Clancy & Theys | \$ | 14,208,985 | | \$ - | \$ | - | \$ - | \$ | - | 2015 | |
| Eagles Nest ES | New School | Impact | Schenkel Shultz | Construct Two | Ś | 12,080,858 | \$ - | \$ - | Ś | - | \$ - | Ś | - | 2004 | |
| East Lake ES | New School | 02 COPS | Schenkel Shultz | PPI Constr Mgmt | \$ | 14,051,480 | • | \$ - | \$ | - | \$ - | \$ | - | 2005 | |
| East River HS | New School | 07 COPS | Schenkel Shultz | J.A Cummings | \$ | 79,017,222 | \$ - | \$ - | \$ | - | \$ - | \$ | - | 2009 | |
| Eccleston ES | Compreh | 2010 QSCB | Rhodes and Brito | Williams Company | \$ | 10,538,094 | \$ - | \$ - | \$ | - | \$ - | \$ | - | 2014 | |
| Edgewater HS | Compreh | 09 COPS/CIT | C.T. Hsu | WG Mills | \$ | 88,628,285 | \$ - | \$ - | \$ | - | \$ - | \$ | - | 2011 | |
| Forsyth Woods ES | New School | Impact/Class Size | Schenkel Shultz | Construct Two | Ś | 16,824,919 | • | \$ - | Ś | - | \$ - | Ś | - | 2010 | |
| Freedom MS | New School | Impact | Schenkel Shultz | PPI/ACE | Ś | 31,723,095 | | · - | Ś | - | \$ - | \$ | - | 2005 | |
| Gotha MS | Compreh | SIT | Vitetta | McCree/Williams | \$ | 1,990,577 | • | \$ - | \$ | - | \$ - | | - | 2010 | |
| Hunter's Creek ES | Compreh | 99 &02COPS | BRPH | PPI Constr Mgmt | Ś | 12,683,243 | | \$ - | Ś | - | \$ - | Ś | - | 2010 | |
| Independence ES | New School | Impact | Schenkel Shultz | Clancy & Theys | \$ | 14,092,862 | • | \$ - | \$ | - | \$ - | \$ | - | 2015 | |
| Innovation Park MS | New School | Impact | Harvard Jolly | Wharton Smith | Ś | 40,628,107 | \$ 246,074 | \$ - | Ś | 1,169 | \$ 23,103 | Ś | 221,802 | 2017 | |
| | | Impact/Class | , | | i e | | | | † <u> </u> | , | , , , , , | | , | | |
| Keene's Crossing ES | New School | Size/Local | Schenkel Shultz | Clancy & Theys | \$ | 16,371,268 | \$ - | \$ - | \$ | - | \$ - | \$ | - | 2009 | |
| Lake Nona MS | New School | Impact | BRPH | Clark Constr | \$ | 24,322,551 | | \$ - | \$ | - | \$ - | \$ | - | 2011 | |
| Lake Nona HS | New School | Impact | Schenkel Shultz | Doster | \$ | 75,006,689 | \$ - | \$ - | \$ | - | \$ - | \$ | - | 2009 | |
| Laureate Park ES | New School | Impact | Schenkel Shultz | Morganti Group | Ś | 19,590,123 | | \$ - | Ś | 406 | \$ 10,638 | Ś | 427,618 | 2017 | |
| Legacy MS | New School | Impact | Schenkel Shultz | Walker & Co. | \$ | 23,293,106 | · | \$ - | \$ | - | \$ - | \$ | - | 2005 | |
| Lockhart MS | Addition | Class Size | | | \$ | 3,448,916 | \$ - | \$ - | \$ | - | \$ - | \$ | - | 2009 | |
| Memorial MS | Replace. | COPS | Schenkel Shultz | Balfour Beatty | \$ | 35,409,829 | \$ - | \$ - | \$ | - | \$ - | \$ | - | 2008 | |
| Metro West ES | Compreh | 99COPS/Sales Tax | | Morganti Group | \$ | 645,103 | | \$ - | \$ | - | \$ - | \$ | - | 2010 | |
| | | | | | ١. | | | | Ι. | | | 1. | | | |
| Millennia ES | New School | 05 COPS/Impact | Schenkel Shultz | Welbro Bldg Corp. | | 17,431,745 | | \$ - | \$ | - | \$ - | \$ | - | 2006 | |
| Millenia Gardens ES | New School | Impact | Rhodes and Brito | Wharton Smith | \$ | 21,170,871 | \$ - | \$ - | \$ | - | \$ (677 |) \$ | 677 | 2016 | |
| Moss Park ES | New School | 06COPS | Schenkel Shultz | Welbro Bldg Corp. | \$ | 17,008,339 | \$ - | \$ - | \$ | - | \$ - | \$ | - | 2007 | |



New Schools, Additions and Replacements Funded from COPS, IMPACT, CLASS SIZE, QSCB and SIT May 11th, 2020

Project History from FY2002 to Present

| 110,0001 | | 1 12002 to 116361 | | | Fice | cal Years 2003- | | | | | | | | | Year | |
|--------------------|-------------|-------------------|--------------------|---------------------|------|-----------------|----------------|------------|----|---------|----|-----------|-----|-----------|--------------|----------------|
| | | | | | FIS | | | | | | | | | | | |
| | Project | | | | | | FY2020 Current | | | | | | | | Scheduled to | |
| School Name | Type | Funding | Architect | Contractor | E | Expenditures | Budget | 20 Pre-Enc | | 20 Enc | | 20 Exp | | Balance | Open | Project Status |
| Oakridge HS | Compreh | 09COPS | Schenkel Shultz | Wharton Smith | \$ | 74,840,139 | | \$ - | \$ | - | | - | т. | - | 2014 | |
| Ocoee HS | New School | Impact | Schenkel Shultz | Centex Rooney | \$ | 49,558,310 | | \$ - | \$ | | \$ | - | \$ | - | 2005 | |
| Olympia HS Addn | Addition | Class Size | Design Build | McCree | \$ | 6,260,861 | | | \$ | | | - | T | - | 2007 | |
| Prairie Lakes ES | New School | Impact Fees | Schenkel Shultz | Walker & Co. | \$ | 16,162,349 | | \$ - | \$ | - | т. | - | т. | - | 2013 | |
| Riverside ES Addn | Addition | SIT/Class Size | Design Build | McCree | \$ | 5,601,837 | \$ - | \$ - | \$ | - | \$ | - | \$ | - | 2007 | |
| Sand Lake ES | New School | Class Size/Impact | Schenkel Shultz | Skanska/JCB | \$ | 17,953,722 | \$ - | \$ - | \$ | - | \$ | - | \$ | - | 2006 | |
| Shingle Creek ES | Compreh | 09COPS | Schenkel Shultz | Walbridge | \$ | 14,119,313 | \$ - | \$ - | \$ | - | \$ | - | \$ | - | 2014 | |
| South Creek MS | New School | 05 COPS | Schenkel Shultz | J.A Cummings | \$ | 27,565,247 | \$ - | \$ - | \$ | - | \$ | - | \$ | - | 2006 | |
| | | | Developer/Beat | Avalon Park | | | | | Ť | | Ė | | Ť | | | |
| Stone Lakes ES | New School | Impact/07COPS | Kahli | Foundation | \$ | 18,286,986 | \$ - | \$ - | \$ | - | \$ | - | \$ | - | 2006 | |
| | | | | | | | , | | | | | | Ť | | | |
| Sun Blaze | New School | Impact/QSCB 2010 | Schenkel Shultz | Welbro Bldg Corp. | \$ | 16,906,108 | \$ - | \$ - | \$ | - | \$ | - | \$ | - | 2013 | |
| Sunridge ES | New School | 07 COPS/Impact | Schenkel Shultz | James Pirtle | \$ | 13,771,314 | \$ - | \$ - | \$ | - | \$ | - | \$ | - | 2012 | |
| Sunridge MS | New School | 07 COPS/Impact | Schenkel Shultz | James Pirtle | Ś | 28,912,542 | | \$ - | Ś | - | \$ | - | Ś | - | 2012 | |
| | | | | Charles Perry | Ť | | T | - | Ť | | Ť | | Ť | | | |
| Sunset Park ES | New School | 06 COPS | Schenkel Shultz | Construction | \$ | 14,952,006 | \$ - | \$ - | Ś | - | \$ | - | \$ | - | 2007 | |
| | | | Reynolds, Smith | | Ė | 7 7 | | | | | Ė | | ľ | | | |
| Timber Lakes ES | New School | Impact | and Hills | Walker & Co. | \$ | 16,175,955 | Ś - | \$ - | Ś | _ | \$ | _ | Ś | _ | 2008 | |
| | | | McCree/Design | | 7 | | 7 | 1 | + | | T | | Ť | | | |
| Union Park MS | Compreh | 04 COPS | Build | McCree | Ś | 11,407,542 | \$ - | \$ - | \$ | _ | Ś | _ | Ś | _ | | |
| Vista Lakes ES | New School | 06 COPS | Schenkel Shultz | PSA Constructors | Ś | 14,841,783 | | \$ - | \$ | - | Ś | - | \$ | - | 2006 | |
| Walker MS | Compreh | 2009 QSCB | Rhodes & Brito | Walker & Co. | Ś | 25,279,279 | | \$ - | Ś | - | Ś | - | Ś | - | 2012 | |
| Wedgefield School | New School | Impact | Zyscovich | Pirtle Construction | Ś | 33,555,708 | | \$ - | \$ | - | \$ | 64,480 | Ś | 95,372 | 2016 | |
| Westbrooke ES | New School | Class Size | Schenkel Shultz | Construct Two | Ś | 17,063,803 | | \$ - | \$ | - | Ś | - | Ś | - | 2008 | |
| Westridge MS | Compreh | 2009 QSCB | Zyscovich | | Ś | 10,282,318 | | \$ - | \$ | - | \$ | - | Ś | - | 2014 | |
| West Creek ES | New School | 02 COPS | Schenkel Shultz | Centex Rooney | Ś | 11,703,254 | \$ - | \$ - | Ś | - | Ś | - | Ś | - | 2004 | |
| West Oak ES | New School | SIT/Impact | Schenkel Shultz | PPI Constr Mgmt | Ś | 12,214,770 | | \$ - | \$ | - | Ś | - | Ś | - | 2004 | |
| | | , , | | | Ė | , , , - | | | | | Ė | | ľ | | | |
| West Orange HS | Replace. | 06COPS | Schenkel Shultz | Clark Construction | Ś | 81,005,614 | \$ - | \$ - | Ś | - | Ś | - | Ś | - | 2009 | |
| Westpointe ES | New School | Impact | Harvard Jolly | Gilbane | \$ | 19,130,256 | | \$ - | \$ | - | \$ | (38,093) | \$ | 496,837 | 2017 | |
| Wetherbee ES | New School | Impact | BRPH | Skanska/JCB | \$ | 14,360,232 | | \$ - | \$ | - | \$ | | Ś | <u> </u> | 2011 | |
| | | l | | Hunt Gomez | Ė | ,, | | | | | Ė | | ľ | | | |
| Whispering Oak ES | New School | 02COPS | Schenkel Shultz | Construction | Ś | 13,444,400 | \$ - | \$ - | Ś | - | Ś | - | Ś | - | 2005 | |
| , 0 | | | McCree/Design | | | | , | | | | | | Ť | | | |
| Windermere ES | Compreh | 04 COPS/Local | Build | McCree | Ś | 3,280,534 | Ś - | \$ - | Ś | _ | \$ | _ | Ś | _ | 2008 | |
| Windermere HS | New School | Impact/Local | Schenkel Shultz | Wharton Smith | Ś | 85,940,694 | | \$ - | Ś | 109,417 | _ | (71,014) | Ś | 3,367,696 | | |
| | 55561 | pacy zooui | McCree/Design | | _ | 33,3 .0,334 | + 5,.55,655 | 7 | Ť | 100,717 | Ť | (, 1,014) | Ť | 3,55.,650 | 2027 | |
| Winegard ES | Compreh | CIT/Local | Build | McCree | \$ | 5,263,447 | \$ - | ĺ | \$ | _ | \$ | _ | | | 2012 | |
| Wolf Lake ES | New School | 06 COPS | Schenkel Shultz | J.A Cummings | Ś | 14,850,299 | | \$ - | \$ | _ | Ś | _ | Ś | _ | 2006 | |
| Wolf Lake MS | New School | Class Size | Schenkel Shultz | J.A Cummings | Ś | 28,625,324 | | Š - | Ś | | \$ | - | Ś | - | 2006 | |
| Wyndam Lakes ES | New School | 06 COPS | Schenkel Shultz | Skanska/JCB | \$ | 15,374,178 | | | \$ | _ | \$ | _ | + : | - | 2006 | |
| vvynudili Lakes E3 | INEW SCHOOL | 00 COP3 | JUINELIKEI JIIUILZ | Skaliska/JCB | Ą | 13,374,178 | - ب | - ب | Ş | - | Ş | - | ې | - | 2000 | |



FY2020 Sales Tax Forecast Compared To Collections For Collections Received For The Period June 1, 2019 - May 31, 2020

| | Fiscal Year | _ | | | | | | | | |
|------------------------|------------------|------------------|------------------|------------------|------------------|------------------|------------------|------------|--------------|--------------|--------------|--------------|-----------------|-----------------|-----------------|------------------|
| | 2015 | 2016 | 2017 | 2018 | 2019 | 2020 | 2020 | | | Actual vs P | | | | | vs Prior Year | |
| | Actual | Actual | Actual | Actual | Actual | Projected | Actual | Date | Difference | % Difference | Difference | % Difference | Difference | | Cum Difference | % Cum Difference |
| | Collections | Received | Monthly | Monthly | Year To Date | Year To Date | With Prior Year | With Prior Year | With Prior Year | With Prior Year |
| June | 16,335,673.86 | 15,769,023.57 | 18.341.978.54 | 19.973.576.12 | 21,813,615.21 | 21,760,232.00 | 22.925.740.85 | 8/27/2019 | 1,165,508.85 | 5.36% | 1.165.508.85 | 5.36% | 1.112.125.64 | 5.10% | 1.112.125.64 | 5.10% |
| July | 15,529,401.56 | 19,034,334.41 | 16,880,799.40 | 18,849,682.11 | 20,771,709.20 | 20,447,659.00 | 21,966,782.67 | 9/25/2019 | 1,519,123.67 | 7.43% | 2.684.632.52 | 6.36% | 1,195,073.47 | 5.75% | 2,307,199.11 | 5.42% |
| August | 15.368.391.33 | 15.712.985.30 | 16,467,246,10 | 18,266,458.15 | 19.375.685.05 | 19.581.725.00 | 20.607.143.83 | 10/28/2019 | 1.025.418.83 | 5.24% | 3.710.051.35 | 6.00% | 1,231,458,78 | 6.36% | 3.538.657.89 | 5.71% |
| Quarter - Distribution | 2,383,867.82 | 2.518.420.23 | 2.753.007.32 | 2.915.073.89 | 3.260.951.68 | 3.231.341.00 | 3.338.213.92 | | 106.872.92 | 3.31% | 3.816.924.27 | 5.87% | 77.262.24 | 2.37% | 3,615,920.13 | 5.54% |
| Quarter - Total | 49,617,334.57 | 53,034,763.51 | 54,443,031.36 | 60,004,790.27 | 65,221,961.14 | 65,020,957.00 | 68,837,881.27 | | | | 3,816,924.27 | 5.87% | , | | 3,615,920.13 | 5.54% |
| | | | | | | | | | | | | | | | | |
| September | 15,438,987.77 | 16,661,266.04 | 17,590,426.20 | 17,945,849.27 | 20,029,498.75 | 20,108,778.00 | 20,695,053.51 | 11/25/2019 | 586,275.51 | 2.92% | 4,403,199.78 | 5.17% | 665,554.76 | 3.32% | 4,281,474.89 | 5.02% |
| October | 15,910,719.65 | 16,690,287.20 | 17,262,095.62 | 19,857,149.36 | 21,176,213.36 | 21,096,627.00 | 22,650,186.69 | 12/24/2019 | 1,553,559.69 | 7.36% | 5,956,759.47 | 5.61% | 1,473,973.33 | 6.96% | 5,755,448.22 | 5.41% |
| November | 15,573,411.58 | 17,376,140.77 | 18,502,526.16 | 21,069,313.79 | 21,848,769.67 | 22,227,593.00 | 23,121,775.84 | 1/29/2020 | 894,182.84 | 4.02% | 6,850,942.31 | 5.33% | 1,273,006.17 | 5.83% | 7,028,454.39 | 5.48% |
| Quarter - Distribution | 2,617,150.83 | 2,472,960.60 | 2,960,461.12 | 3,172,630.28 | 3,646,731.75 | 3,539,234.00 | 3,532,907.32 | 2/13/2020 | (6,326.68) | -0.18% | 6,844,615.63 | 5.19% | (113,824.43) | -3.12% | 6,914,629.96 | 5.24% |
| Quarter - Total | 49,540,269.83 | 53,200,654.61 | 56,315,509.10 | 62,044,942.70 | 66,701,213.53 | 66,972,232.00 | 69,999,923.36 | | | | 6,844,615.63 | 5.19% | | | 6,914,629.96 | 5.24% |
| | | | | | | | | | | | | | | | | |
| First 1/2 Year Total | 99,157,604.40 | 106,235,418.12 | 110,758,540.46 | 122,049,732.97 | 131,923,174.67 | 131,993,189.00 | 138,837,804.63 | | | | 6,844,615.63 | 5.19% | | | 6,914,629.96 | 5.24% |
| | | | | | | | | | | | | | | | | |
| December | 19,056,350.10 | 19,834,046.86 | 20,131,048.05 | 22,917,543.47 | 23,379,046.84 | 24,039,594.00 | 25,393,825.04 | 2/26/2020 | 1,354,231.04 | 5.63% | 8,198,846.67 | 5.25% | 2,014,778.20 | 8.62% | 8,929,408.16 | 5.75% |
| January | 16,366,512.92 | 16,719,170.09 | 17,580,911.73 | 20,407,250.45 | 21,073,610.65 | 21,373,950.00 | 23,118,850.52 | 3/24/2020 | 1,744,900.52 | 8.16% | 9,943,747.19 | 5.61% | 2,045,239.87 | 9.71% | 10,974,648.03 | 6.22% |
| February | 16,492,170.58 | 17,752,007.93 | 18,459,672.74 | 20,510,583.92 | 21,507,566.51 | 21,886,406.00 | 21,922,090.76 | 4/28/2020 | 35,684.76 | 0.16% | 9,979,431.95 | 5.01% | 414,524.25 | 1.93% | 11,389,172.28 | 5.76% |
| Quarter - Distribution | 2,770,545.75 | 2,763,706.36 | 3,066,413.56 | 3,421,591.03 | 3,452,049.34 | 3,597,220.00 | | | 0.00 | 0.00% | - | 0.00% | 0.00 | 0.00% | | 0.00% |
| Quarter - Total | 54,685,579.35 | 57,068,931.24 | 59,238,046.08 | 67,256,968.87 | 69,412,273.34 | 70,897,170.00 | 70,434,766.32 | | | | - | 0.00% | | | - | 0.00% |
| | | | | | | | | | | | | | | | | |
| 3/4 Year Total | 153,843,183.75 | 163,304,349.36 | 169,996,586.54 | 189,306,701.84 | 201,335,448.01 | 202,890,359.00 | 209,272,570.95 | | | | • | 0.00% | | | - | 0.00% |
| March | 19,571,396.06 | 20,792,518.26 | 21.849.939.83 | 24.249.252.64 | 25.501.978.07 | 25.911.851.00 | | | 0.00 | 0.00% | _ | 0.00% | 0.00 | 0.00% | _ | 0.00% |
| April | 17,559,410.38 | 17.300.074.54 | 19.885.162.89 | 21.040.913.91 | 22,737,565.78 | 23.039.327.00 | | | 0.00 | 0.00% | _ | 0.00% | 0.00 | 0.00% | _ | 0.00% |
| May | 16,048,202.14 | 17,002,486.22 | 19,150,452.99 | 19,768,693.34 | 21,730,574.93 | 21,948,615.00 | | | 0.00 | 0.00% | | 0.00% | 0.00 | 0.00% | | 0.00% |
| Quarter - Distribution | 2.518.420.23 | 5.624.980.39 | 2.991.334.50 | 3.283.686.58 | 3.151.331.98 | 3.411.316.00 | | | 0.00 | 0.00% | | 0.00% | 0.00 | 0.00% | | 0.00% |
| Quarter - Total | 55,697,428.81 | 60.720.059.41 | 63.876.890.21 | 68.342.546.47 | 73.121.450.76 | 74.311.109.00 | _ | | 0.00 | 0.0078 | - | 0.00% | 0.00 | 0.0076 | - | 0.00% |
| Suditor Total | 30,001,720.01 | 50,120,000.41 | 30,010,030.21 | 50,042,040.47 | . 0, 121, 400.70 | . 4,011,100.00 | | | | | | 0.0076 | | | | 0.0076 |
| Second 1/2 Year Total | 110,383,008.16 | 117,788,990.65 | 123,114,936.29 | 135,599,515.34 | 142,533,724.10 | 145,208,279.00 | 70,434,766.32 | | | | | 0.00% | | | - | 0.00% |
| Annual Total | \$209,540,612.56 | \$224,024,408.77 | \$233,873,476.75 | \$257,649,248.31 | \$274,456,898.77 | \$277,201,468.00 | \$209,272,570.95 | | | | - | 0.00% | | | - | 0.00% |



Orange County Public Schools Sales Tax Collection History

| Fiscal | |
|--------|------------------|
| Year | Amount |
| 2003 | 48,842,739.57 |
| 2004 | 138,701,456.04 |
| 2005 | 149,353,778.11 |
| 2006 | 166,421,562.32 |
| 2007 | 170,597,435.85 |
| 2008 | 166,190,269.10 |
| 2009 | 154,176,277.50 |
| 2010 | 150,843,956.58 |
| 2011 | 163,594,345.29 |
| 2012 | 170,826,443.50 |
| 2013 | 181,301,579.35 |
| 2014 | 191,770,162.65 |
| 2015 | 209,540,612.56 |
| 2016 | 224,024,408.77 |
| 2017 | 233,873,476.75 |
| 2018 | 257,649,248.31 |
| 2019 | 274,456,898.77 |
| 2020 | 209,272,570.95 |
| Total | 3,261,437,221.97 |



PROJECT STATUS SUMMARY REPORT NEW AND REPLACEMENT SCHOOLS

| | _ | | | | | | May 21, 2 | 020 | | | | | | | | | | |
|-------------------|---------------|---------------------------------------|---------------------------------------|---------------------------|--|------------------------------|-----------|---------------|-----------------------------------|----|-----------------------|-----|----------------|------------|---|------------------|-----------------|----------------|
| Funding Source | Priority # | School Name | F1 Original 2020 Board Adopted Budget | F2 Adopted Budget Changes | F3 Current Board Adopted Budget | Estimated Cost At Completion | Variance | GMP Amount | F4 Construction Change Orde | | F5 ODP Change Orde | ers | Appi Consti | | F6 Number of Days Past Substantial | Contract Type | CM / GC Firm | AE Firm |
| | | | | | | • | | | Amount | # | Deducts | # | Construct | Subst. Com | (Close-out) | | 1 | i |
| | | | | | | | Budget | | | | | | | Schedule | | | Contractin | ıg |
| PLANNIN | NG PHASI | E | | | | | | | | | | | | | | | | |
| Impact | | Site 30-E-SE-3 | 27,160,000 | - | 27,160,000 | 27,160,000 | | | | | | | | | | | ĺ | 1 |
| Impact | | Site 89-E-W-4 | 27,160,000 | - | 27,160,000 | 27,160,000 | | | | | | | | | | | 1 | 1 |
| Impact | | Site 65-M-W-4 | 46,940,000 | - | 46,940,000 | 46,940,000 | | | | | | | | | | | ĺ | <u> </u> |
| Impact | | Site 118-E-SW-5 | 25,755,000 | - | 25,755,000 | 25,755,000 | | | | | | | | | | | | 1 |
| Sales Tax | 135 | OTC Winter Park Campus | 32,470,000 | - | 32,470,000 | 32,470,000 | | | | | | | | | | | 1 | 1 |
| | | Sub Total | 159,485,000 | - | 159,485,000 | 159,485,000 | | | | | | | | | | | | 1 |
| DESIGN I | PHASE | | | | | | | | | | | | | | | | | |
| Impact | | Site 132-M-W-4 | 44,880,000 | - | 44,880,000 | 44,880,000 | | | | | | | | | | | | l |
| Sales Tax | | Site 43-E-SE-2 | 25,750,000 | - | 25,750,000 | 25,750,000 | | | | | | | | | | | | |
| Sales Tax | 134 | Site 73-T-W-7 (OTC Westside Campus) | 38,760,000 | - | 38,760,000 | 38,760,000 | | | | | | | | | | | | i |
| Sales Tax | | Site 90-K8-N-7 | 49,050,000 | - | 49,050,000 | 49,050,000 | | | | | | | | | | | | |
| | | Sub Total | 158,440,000 | - | 158,440,000 | 158,440,000 | | | | | | | | | | | <u> </u> | 1 |
| | UCTION | | | | | | | | | | | | | | | | | |
| Impact | | Sunshine ES (Site 20-E-SW-4) | 24,290,000 | - | 24,290,000 | 24,290,000 | - | 19,866,684 | 67,557 | | (4,966,671) | | 5/17/2019 | 6/2/2020 | | GMP | CORE | Rhodes + Brito |
| Impact | New | Site 80-H-SW-4 | 115,040,000 | - | 115,040,000 | 115,040,000 | - | 95,607,634 | 244,522 | 2 | (23,701,700) | 2 | 9/17/2019 | 5/18/2021 | | GMP | Pirtle | Schenkel |
| Impact | New | Vista Pointe ES (Site 83-E-SE-3) | 25,529,000 | - | 25,529,000 | 25,529,000 | - | 21,750,096 | 38,140 | 1 | (4,918,466) | 1 | 7/1/2019 | 6/25/2020 | | GMP | CPPI | Rhodes + Brito |
| Impact | New | Summerlake ES (Site 85-E-W-4) | 24,290,000 | - | 24,290,000 | 24,290,000 | - | 17,900,162 | 739,825 | 1 | (4,475,041) | 1 | 7/24/2019 | 6/22/2020 | | GMP | OHL | Rhodes + Brito |
| Sales Tax | | Boone HS (Auditorium, gym, cafeteria) | 31,000,000 | - | 31,000,000 | 31,000,000 | - | 23,288,274 | (2,745) | 1 | (5,553,926) | 5 | 6/20/2018 | 7/7/2020 | | GMP | Williams Co | Schenkel |
| Sales Tax | | Magnolia School and Learning Center | 47,600,000 | - | 47,600,000 | 47,600,000 | - | 38,630,833 | 27,000 | 1 | (9,657,708) | 1 | 7/3/2019 | 7/23/2021 | | GMP | CPPI | Harvard Jolly |
| Sales Tax | 128 | Pinar ES | 20,008,000 | - | 20,008,000 | 20,008,000 | - | 16,333,189 | | | (4,083,297) | 1 | 6/25/2019 | 10/2/2020 | | GMP | RL Burns | Schenkel |
| Sales Tax | 121 | Rolling Hills ES | 20,100,000 | - | 20,100,000 | 20,100,000 | - | 15,988,088 | | | (3,997,022) | 1 | 6/25/2019 | 6/8/2020 | | GMP | Pirtle | Zyschovich |
| Sales Tax | New | Site 113-H-W-4 | 117,348,000 | - | 117,348,000 | 117,348,000 | - | 89,424,983 | | | (22,356,246) | 2 | 10/30/2019 | 5/28/2021 | | GMP | Wharton | Schenkel |
| Sales Tax | | Winegard ES | 23,090,000 | - | 23,090,000 | 23,090,000 | - | 18,735,137 | | | (4,683,785) | 1 | 7/2/2019 | 11/13/2020 | | GMP | Williams Co | Schenkel |
| | | Sub Total | 448,295,000 | - | 448,295,000 | 448,295,000 | - | \$357,525,081 | \$1,114,299 | 8 | (88,594,070) 1 | 16 | | | | | <u> </u> | 1 |
| CLOSE O | | | | | | | | | | | | | | Actual | | | | |
| Impact | New | Audubon Park School (Site 133-K8-E-6) | 38,853,000 | - | 38,853,000 | 38,853,000 | | 31,003,724 | (303,876) | | (0,502,102) | 3 | 3/17/2017 | 7/24/2018 | 667 | GMP | Welbro | Baker Barrios |
| Impact | New | Castleview ES (Site 25-E-SW-4) | 22,725,000 | - | 22,725,000 | 22,548,000 | 177,000 | 18,515,591 | 271,531 | 5 | (4,791,073) | 3 | 6/1/2018 | 8/8/2019 | 287 | GMP | CPPI | BRPH |
| Impact | New | Horizon West MS (Site 37-M-SW-4) | 37,684,000 | | 37,684,000 | 37,340,000 | 344,000 | 30,366,051 | 239,887 | 3 | (9,016,459) | 3 | 2/23/2018 | 9/18/2019 | 246 | GMP | Wharton | Harvard Jolly |
| Impact | Relief | Timber Springs MS (Site 21-M-E-2) | 36,998,000 | - | 36,998,000 | 36,998,000 | - | 30,047,858 | (175,273) | | (7,843,625) | 3 | 2/1/2016 | 6/23/2017 | 1063 | GMP | Pirtle | Hunton Brady |
| Sales Tax | 440 | Colonial HS (Auditorium) | 17,000,000 | - | 17,000,000 | 16,371,000 | 629,000 | 13,836,772 | 38,700 | | (3,136,919) | 4 | 6/8/2018 | 10/7/2019 | 227 | GMP | Gilbane | Schenkel |
| Sales Tax | 119 | Deerwood ES | 22,361,000 | - | 22,361,000 | 22,341,000 | 20,000 | 18,690,486 | 170,704 | 2 | (4,672,621) | 1 | 6/1/2018 | 10/21/2019 | 213 | GMP | Pirtle | Schenkel |
| Sales Tax | 124 | Frangus ES | 22,934,000 | - | 22,934,000 | 22,634,000 | 300,000 | 18,622,711 | (273,587) | 3 | (.,, ,) | 2 | 7/25/2017 | 10/30/2018 | 569 | GMP | Williams Co | BRPH |
| Sales Tax | 130 | Hidden Oaks ES | 18,776,000 | - | 18,776,000 | 18,776,000 | - | 14,608,038 | 51,165 | 4 | (3,630,193) | 2 | 7/24/2017 | 9/18/2018 | 611 | GMP | CORE | Harvard Jolly |
| Sales Tax | 129 | Hungerford ES | 22,522,000 | - | 22,522,000 | 22,522,000 | - | 14,723,364 | 106,450 | 4 | (3,684,500) | 1 | 7/27/2017 | 10/30/2018 | 569 | GMP | Gilbane | Schenkel |
| Sales Tax | New | Lake Como School (Site 205-K8-SW-6) | 37,810,000 | - | 37,810,000 | 36,679,000 | 1,131,000 | 30,108,765 | (1,062,403) | 4 | (7,507,201) | 2 | 2/7/2017 | 6/19/2018 | 702 | GMP | Williams Co | Harvard Jolly |
| Sales Tax | 127 | Maxey ES (Site 207-E-W-7) | 17,500,000 | - | 17,500,000 | 17,500,000 | - 010.000 | 14,609,699 | (271,741) | | (0,000,10) | | 7/17/2017 | 7/17/2018 | 674 | GMP | Clancy & Theys | Schenkel |
| Sales Tax | New | OCPS ACE (PS8 Site 131-PS8-SW-5) | 61,103,000 | - | 61,103,000 | 60,184,000 | 919,000 | 51,499,557 | (240,307) | 8 | (13,294,657) | | 4/16/2015 | 8/7/2017 | 1018 | GMP | Williams Co | Baker Barrios |
| Sales Tax | 120 | Pershing School (Site 208-K8-SE-3) | 39,007,000 | - | 39,007,000 | 38,873,000 | 134,000 | 29,563,321 | 163,165 | 7 | (7,702,440) | _ | 2/23/2018 | 6/28/2019 | 328 | GMP | Williams Co | Zyschovich |
| Sales Tax | 106 | Pine Hills ES | 21,522,000 | - | 21,522,000 | 21,271,000 | 251,000 | 17,489,097 | (306,980) | 2 | (1,020,710) | 2 | 7/20/2017 | 7/26/2018 | 665 | GMP | Pirtle | BRPH |
| Sales Tax | 123 | Ventura ES Replacement | 24,711,000 | - | 24,711,000 | 24,466,000 | 245,000 | 18,338,709 | (302,714) | | (3,888,544) | 2 | 10/1/2015 | 10/10/2017 | 954 | GMP | Turner | Schenkel |
| CIT | New | Pine Hills Transportation | 31,000,000 | | 31,000,000 | 28,181,000 | 2,819,000 | 21,742,090 | 1,188,897 | 7 | (5,177,553) | | 9/21/2017 | 11/15/2019 | 188 | GMP | Ajax | BRPH |
| 1 | l | Sub Total | 472,506,000 | _ | 472,506,000 | 465,537,000 | 6,969,000 | 373,765,832 | (706,382) | 77 | (94,796,787) 3 | 37 | | | | | | |

6,969,000

 $\frac{\textbf{Footnotes}}{\text{F1 - Reflects figure from the 10yr Capital Budget dated September 10, 2019}}.$

Grand Total

- F2 Reflects changes to the FY 2020 board adopted budget.
- F3- Amount comprised of prior year expenditures, current and future planned funding (Summary Budget FY 2020). There are no land costs included.
- F4 Reflects total number of change orders and cumulative change order amount. Does not include ODP deductive and reconciliation change orders.

1,238,726,000

1,238,726,000

1,231,757,000

- F5 Reflects the total amount and number of ODP deductive and reconciliation change orders to date.
- F6 Reflects number of days beyond substantial completion. See justification below under Close Out Delays.

Close Out Delays

Audubon Park School – safety enhancement recently completed; CFI scheduled to be presented to the Board by July 30, 2020

Castleview ES - CFI delayed due to reconciliation of final project costs.

Horizon West MS - CFI delayed due to reconciliation of final project costs.

Timber Springs MS - CFI awaits upgrade of the safety enhancement system.

Colonial HS (Auditorium) - CFI delayed due to completion of punchlist corrections and reconciliation of final project costs.

Deerwood ES - CFI delayed due to completion of punchlist corrections, as-built drawings, reconciliation of final project costs, and upgrade of the safety enhancement system.

Frangus ES - safety enhancement recently completed; CFI scheduled to be presented to the Board by July 30, 2020

Hidden Oaks ES - safety enhancement recently completed; CFI scheduled to be presented to the Board by July 30, 2020

Hungerford ES - CFI delayed due to reconciliation of final project costs.

Lake Como School - safety enhancement recently completed; CFI scheduled to be presented to the Board by July 30, 2020

 $\textbf{Maxey ES} \textbf{-} \ \ \text{safety enhancement recently completed; CFI scheduled to be presented to the Board by July 30, 2020}$

OCPS ACE - CFI awaits upgrade of the safety enhancement system.

Pershing School - CFI delayed due to completion of punchlist corrections, recording of specific easements, reconciliation of final project costs, and upgrade of the safety enhancement system.

Pine Hills ES - safety enhancement recently completed; CFI scheduled to be presented to the Board by July 30, 2020

Ventura ES - CFI awaits upgrade of the safety enhancement system

Pine Hills Transportation - CFI delayed due to completion of punchlist corrections, as-built drawings, recording of specific easements, and reconciliation of final project costs.

Boone HS: GMP amount represents the sum of the Auditorium, Gymnasium, and Cafeteria Remodeling.



731,290,914

407,917 85 (183,390,857) 53



PROJECT STATUS SUMMARY REPORT

COMPREHENSIVE SCHOOLS May 21, 2020

| | | | | | May | 21, 2020 | | | | | | | | | | |
|-----------------------------|------------------------------------|-------------------|--------------------------|----------------------|-----------|---------------|-----------------------------------|----|---------------------|------|------------------|------------------------|----------------------------|------------------|-----------------|----------------|
| Funding Priority Source # | F1 Original 2020 School Name Board | F2 Adopted Budget | F3 Current Board Adopted | Estimated Cost At | Variance | GMP Amount | F4 Construction Change Orde | | F5 ODP Change Or | ders | Const | roved ruction | F6 Number of Days Past | Contract Type | CM / GC Firm | AE Firm |
| Source " | Adopted Budge | Changes | Budget | Completion | | | Amount | # | Deducts | # | NTP Construct | Contract Subst. Com | Substantial (Close-out) | - Jpc | | |
| | | • | | | Budget | • | | | | | | Schedule | | | Contractin | ıg |
| PLANNING PHASE | | | | | | | | | | | | | | | | |
| Sales Tax Howard MS | | 250,000 | 250,000 | 250,000 | | | | | | | | | | | | |
| Sales Tax Lakeview MS | | 250,000 | 250,000 | 250,000 | | | | | | | | | | | | |
| Sales Tax 133 OTC Mid-Flor | ida Campus 106,330,000 | - | 106,330,000 | 106,330,000 | | | | | | | | | | | | |
| Sales Tax Three Points E | S | 150,000 | 150,000 | 150,000 | | | | | | | | | | | | |
| Sales Tax Winter Park H | S | 500,000 | 500,000 | 500,000 | | | | | | | | | | | | |
| Sub Total | 106,330,000 | \$1,150,000 | \$107,480,000 | \$107,480,000 | | | | | | | | | | | | |
| DESIGN PHASE | | | | | | | | | | | | | | | | |
| Sales Tax 136 OTC Orlando | Campus 30,447,000 | - | 30,447,000 | 30,447,000 | | | | | | | | | | | | |
| Sub Total | 30,447,000 | - | \$30,447,000 | \$30,447,000 | | | | | | | | | | | | |
| CONSTRUCTION PHASE | | | | | | | | | | | | | | | | |
| Sales Tax 65 Acceleration W | Vest 14,840,000 | - | 14,840,000 | 14,840,000 | - | 9,881,677 | | | (2,358,295) | 1 | 10/16/2019 | 7/21/2020 | | GMP | T & G | BRPH |
| Sales Tax 132 Meadow Wood | -, - ,- ,- | | 25,204,000 | 25,204,000 | - | 15,747,456 | | | (2,852,328) | | 1/31/2020 | 8/13/2021 | | GMP | CT Hsu | Wharton Smith |
| Sales Tax 108 Southwest MS | 24,944,000 | - | 24,944,000 | 24,944,000 | - | 15,899,687 | 28,112 | 2 | (2,918,793) | 1 | 2/15/2019 | 8/14/2020 | | GMP | Walker | C.T. Hsu |
| Sub Total | 64,988,000 | \$0 | \$64,988,000 | \$64,988,000 | - | \$41,528,820 | 28,112 | 2 | (8,129,416) | 3 | | | | | | |
| CLOSE OUT PHASE | | | | | | | | | | | | Actual | | | | |
| Sales Tax 100 Corner Lake M | = -,,,,,,,, | - | 20,979,000 | 20,979,000 | - | 13,851,636 | 606,437 | 5 | (2,568,596) | | 3/9/2018 | 10/31/2019 | 203 | GMP | Wharton | C.T. Hsu |
| | ES (Jackson MS) 21,868,000 | | 21,868,000 | 21,868,000 | - | 18,029,283 | (171,784) | | (3,980,889) | | 7/18/2017 | 12/7/2018 | 531 | GMP | CPPI | Rhodes & Brito |
| Sales Tax 118 Lake Gem ES | 16,371,000 | - | 16,371,000 | 16,371,000 | - | 11,125,623 | 468,673 | | (2,110,329) | 1 | 6/20/2018 | 11/15/2019 | 188 | GMP | Wharton | Hunton Brady |
| Sales Tax 111 Lake George E | , , | - | 13,016,000 | 13,016,000 | - | 8,699,086 | 312,159 | | (2,174,772) | | 6/20/2018 | 11/21/2019 | 182 | GMP | CORE | Hunton Brady |
| Sales Tax 93 Sally Ride ES | 20,206,000 | - | 20,206,000 | 20,206,000 | - | 15,663,493 | 16,050 | | (3,603,742) | | 7/17/2017 | 10/23/2018 | 576 | GMP | Charles Perry | Song & Assoc |
| Sales Tax 116 Sunrise ES | 13,186,000 | | 13,186,000 | 13,186,000 | - | 8,786,527 | 310,444 | | (2,196,632) | | 6/20/2018 | 11/11/2019 | 192 | GMP | CORE | Hunton Brady |
| Sales Tax 105 Union Park ES | 19,950,000 | - | 19,950,000 | 19,753,000 | 197,000 | 16,317,570 | (260,839) | 3 | (3,195,456) | 2 | 7/27/2017 | 10/26/2018 | 573 | GMP | Pirtle | Zyscovich |
| Sub Total | 125,576,000 | \$0 | \$125,576,000 | \$125,379,000 | \$197,000 | 92,473,218 | 1,281,139 | 28 | (19,830,414) | 14 | | | | · | | |

\$197,000

134,002,038

1,309,251 30

(27,959,830) 17

Footnotes

F1 - Reflects figure from the 10yr Capital Budget dated September 10, 2019.

Grand Total

- F2 Reflects changes to the FY 2020 board adopted budget.
- F3- Figure comprised of prior year expenditures, current and future planned funding (Adopted Summary Budget FY 2020). There are no land costs included.

327,341,000

1,150,000

328,491,000

\$328,294,000

- F4 Reflects total number of change orders and cumulative change order amount. Does not include ODP deductive and reconciliation change orders.
- F5 Reflects the total amount and number of ODP deductive and reconciliation change orders to date.
- F6 Reflects number of days beyond substantial completion. See justification below under Close Out Delays.

Close Out Delays

Corner Lake MS - CFI delayed due to completion of punchlist corrections and reconciliation of final project costs.

 $\textbf{Dover Shores ES} - \text{safety enhancement recently completed}; CFI \ \text{scheduled to be presented to the Board by July 30, 2020}$

Lake Gem ES - CFI delayed due to completion of punchlist corrections, recording of specific easements, and reconciliation of final project costs.

Lake George ES - CFI delayed due to completion of punchlist corrections and reconciliation of final project costs.

Sally Ride ES - safety enhancement recently completed; CFI scheduled to be presented to the Board by July 30, 2020

Sunrise ES-CFI delayed due to completion of punchlist corrections and reconciliation of final project costs.

Union Park ES -CFI awaits upgrade of the safety enhancement system.

Other

The Current Board Adopted Budget for Howard MS, Lakeview MS, Three Points ES, and Winter Park HS are for planning activities only.



PROJECT STATUS SUMMARY REPORT COMPREHENSIVE SCHOOLS

| | | May 21, 2020 |
|----------------------------|-----------------|---------------------------------------|
| Funding Source Priority | # School Name | Explanation of Adopted Budget Changes |
| | | |
| PLANNING PHA | SE | |
| Sales Tax | Howard MS | Added project |
| Sales Tax | Lakeview MS | Added project |
| Sales Tax | Three Points ES | Added project |
| Sales Tax | Winter Park HS | Added project |



Project Elements

Project Status Summary Report Capital Renewal Projects (Note 1) May 21, 2020

| Project Size Key |
|--|
| Lg - Constr. Amount > \$2M |
| Int - Constr. Amount > \$280K and < \$2M |
| Sm - Constr. Amount < \$280K |

| Location | Project | ling | tural | ior ianical | ctrical | Life Safety Technology | Conveyance Specialties | Prior Project Budget | Project Budget Changes | Current Project Budget | Current Estimated Cost At | Variance from Current Project Budget | GMP Amount | Construction Change Order | | ODP Change Orders | | Construction | Number of Days Past Subst. Compl. | Contract Type | CM / GC Firm | AE Firm |
|---------------------------|-------------|-----------|----------|----------------|---------------|---------------------------|---------------------------|----------------------------|------------------------------|------------------------------|---------------------------------|--|---------------|------------------------------|---|----------------------|------------------|------------------------|---|------------------|-----------------|-----------------|
| | Number Siz | Site Site | Structur | Interior | Elect Plum | Life S Tech | Conv | Dauget | Ollanges | Duuget | Completion | Duaget | | Amount | # | Deducts # | NTP Construct | Contract Subst. Com | (close-out) | | | |
| | | | | , | | | | | | | | Budget | | | | | | Schedule | | | Contracting | |
| PLANNING PHASE | | | | | | | | | | | | | | | | | | | | | | |
| Bonneville ES | N0027.2 In | nt | | ✓ | | | | 1,821,000 | 773,000 | 2,594,000 | 2,594,000 | - | | | | | | | | | | |
| Colonial HS | N0035.2 Lg | g | | ✓ | | √ ✓ | | 5,624,000 | - | 5,624,000 | 5,624,000 | - | | | | | | | | | | |
| Glenridge MS | N0088.0 Lg | g 🗸 | | ✓ | ✓ | ✓ | | 5,652,000 | - | 5,652,000 | 5,652,000 | - | | | | | | | | | | |
| Lake Sybelia ES | N0101.0 In | nt | | ✓ | | | | 900,000 | - | 900,000 | 900,000 | - | | | | | | | | | | |
| Rosemont ES | N0090.0 In | nt 🗸 | | | | 1 1 | | 2,100,000 | - | 2,100,000 | 2,100,000 | - | | | | | | | | | | |
| Thornebrooke ES | N0091.0 Lg | g 🗸 | | ✓ | √ ✓ | 1 | | 3,600,000 | - | 3,600,000 | 3,600,000 | - | | | | | | | | | | |
| West Oaks ES | N0143.16 Sr | m 🗸 | | | | | | 68,000 | - | 68,000 | 68,000 | - | | | | | | | | | | |
| Multiple Sites | N0102.0 In | nt 🗸 | | | | | | 1,102,000 | - | 1,102,000 | 1,102,000 | - | | | | | | | | | | |
| Multiple Sites | N0103.0 Lg | g 🗸 | | | | | | 5,670,000 | - | 5,670,000 | 5,670,000 | - | | | | | | | | | | |
| Multiple Sites | N0104.0 In | nt 🗸 | | | | | | 1,059,000 | - | 1,059,000 | 1,059,000 | - | | | | | | | | | | |
| Multiple Sites | N0106.0 Lg | g 🗸 | | | | | | - | 7,800,000 | 7,800,000 | 7,800,000 | - | | | | | | | | | | |
| SUBTOTAL (Planning) | 11 Projects | 16 S | ites | ' | | | | 27,596,000 | 8,573,000 | 36,169,000 | 36,169,000 | - | | | | | | | | | | |
| DESIGN / PRE-CONSTRUCTION | PHASE | | | | | | | | | | | | | | | | | | | | | |
| Bonneville ES | N0027.0 In | nt 🗸 | | ✓ | ✓ | | | 1,853,000 | - | 1,853,000 | 1,853,000 | - | | | | | | | | | | |
| Boone HS | N0100.0 In | nt 🗸 | | | | | | 455,000 | - | 455,000 | 455,000 | - | | | | | | | | | | |
| Freedom HS | N0096.0 In | nt | | ✓ | √ ✓ | 1 | | 2,520,000 | - | 2,520,000 | 2,520,000 | - | | | | | | | | | | |
| Lakeville ES | N0068.0 Lg | g 🗸 | | ✓ | √ | ✓ | | 4,473,000 | - | 4,473,000 | 4,473,000 | - | | | | | | | | | | |
| Ridgewood Park ES | N0063.0 In | nt 🗸 | ✓ | | √ | ✓ | | 924,000 | - | 924,000 | 924,000 | - | | | | | | | | | | |
| Riverdale ES | N0064.0 Lg | q 🗸 | | ✓ | | 1 1 | | 3,547,000 | 756,000 | 4,303,000 | 4,303,000 | - | | | | | | | | | | |
| Wolf Lake MS | N0086.0 In | • | | ✓ | | | | 1,583,000 | - | 1,583,000 | 1,583,000 | - | | | | | | | | | | |
| | | | | | | | | , , | | , , | , , | | | | | | | | | | | |
| SUBTOTAL (Design/Pre-Con) | 7 Projects | 7 Si | tes | | | | | 15,355,000 | 756,000 | 16,111,000 | 16,111,000 | - | | | | | | | | | | |
| CONSTRUCTION PHASE | | | | | | | | | | | | | | | | | | | | | | |
| Acceleration East | N0084.0 Lg | g 🗸 | | ✓ | | | | 3,161,000 | - | 3,161,000 | 3,161,000 | - | 2,619,156 | - | - | (564,883) 1 | 12/13/19 | 09/28/20 | | GMP | Clancy & Theys | MLM-Martin |
| Boone HS | N0031.4 Lg | q 🗸 | V | 1 1 | 1 1 | | ✓ | 3,624,000 | 150,000 | 3,774,000 | 3,774,000 | - | 3,528,537 | - | - | (1,995,521) 1 | 03/27/20 | 10/29/20 | | GMP | Williams | BRPH |
| Colonial 9GC | N0058.0 Lg | g 🗸 🗸 | ✓ | 1 1 | ✓ | 1 | | 7,609,000 | - | 7,609,000 | 7,609,000 | - | 6,292,465 | - | - | (1,399,041) 1 | 01/29/20 | 07/31/20 | | GMP | T&G | Bentley |
| Discovery MS | N0036.0 Lg | | ✓ | ✓ | √ | 1 | | 13,316,000 | - | 13,316,000 | 13,316,000 | - | 9,322,811 | - | - | (1,678,673) 1 | 01/29/20 | 11/05/20 | | GMP | Gilbane | Rhodes Brito |
| East River HS | N0146.01 Sr | _ | | ✓ | | | | 494,000 | - | 494,000 | 494,000 | - | = | - | - | | 10/25/19 | 06/30/20 | | GMP | Trane | n/a |
| Gotha MS | N0032.0 Lg | g | ✓ | ✓ | ✓ | 1 | | 11,227,000 | - | 11,227,000 | 11,227,000 | - | 8,495,843 | - | - | (1,420,776) 1 | 03/18/19 | 05/13/20 | | GMP | Gilbane | Borrelli |
| Jones HS | N0059.2 Lg | | ✓ | 1 1 | 1 | 1 | 1 | 16,517,000 | - | 16,517,000 | 16,517,000 | - | 13,641,302 | _ | - | (2,195,841) 1 | 12/03/19 | 12/04/20 | | GMP | McCree | KBJ |
| Oakshire ES | N0094.0 Lg | · | | ✓ | | | | 7,119,000 | - | 7,119,000 | 7,119,000 | - | 6,084,894 | (26,121) | 3 | (615,194) 3 | 05/28/19 | 09/18/20 | | GMP | Johnson-Laux | GM/Baker Barrio |
| Ocoee MS | N0026.0 In | 0 | | 1 | 1 | 1 | | 1,865,000 | - | 1,865,000 | 1,865,000 | - | - | - | - | | 07/22/19 | 07/24/20 | | TERM SERV | Frank Gay | TERM SERV |
| Olympia HS | N0033.2 Lg | | ✓ | ✓ | | 1 1 | 1 | 17,443,000 | - | 17,443,000 | 17,443,000 | - | 13,232,879 | - | - | (2,419,835) 2 | 12/12/18 | 07/31/20 | | GMP | Gilbane | Borrelli |
| Piedmont Lakes MS | N0029.0 Sr | • | ✓ | | | 1 | | 964,000 | - | 964,000 | 964,000 | _ | 159,851 | _ | - | | 01/27/20 | 07/31/20 | | GMP | Bishop | KBJ |
| Pinewood ES | N0095.0 Lg | | | 1 | | | | 7,226,000 | - | 7,226,000 | 7,226,000 | - | 6,027,537 | (26,121) | 3 | (531,410) 2 | 05/28/19 | 09/18/20 | | GMP | Johnson-Laux | SGM |
| 1222 | | | | | | | | 1,221,200 | | ,,,,,,, | .,, | | 2,22.,001 | (==, :=1) | | (,) | 12230 | | | | | |
| SUBTOTAL (Construction) | 12 Projects | 12 S | ites | | | | | 90,565,000 | 150,000 | 90,715,000 | 90,715,000 | - | 69,405,276 | (52,242) | 6 | (12,821,174) 13 | | | | | | |
| SUBTOTAL (Active) | 30 Projects | 32 S | | | | | | \$ 133,516,000 | , | , , | \$ 142,995,000 | _ 9 | 6 69,405,276 | (- , , | 6 | \$ (12,821,174) 13 | | | | | | |



Project Status Summary Report Capital Renewal Projects (Note 1) May 21, 2020

Project Size Key

Lg - Constr. Amount > \$2M Int - Constr. Amount > \$280K and < \$2M

| III. COIISII. AIIIOUIII - \$200K 6 |
|------------------------------------|
| Sm - Constr. Amount < \$280K |

| Location | Project | fing | tural | rior | anical | rical bing | Safety | nology | cialties | Prior Project | Project Budget | Current Project | Current Estimated Cost At | Variance from Current Project | GMP Amount | Constructio Change Orde | | ODP Change Orders | | Approved C | Construction | Number of Days Past Subst. Compl. | Contract Type | CM / GC Firm | AE Firm |
|----------------------|--------------|------------|----------|------------|--------|--------------------|----------|--------|----------|------------------|-------------------|--------------------|---------------------------------|----------------------------------|---------------|----------------------------|----------|----------------------|----|------------------|------------------------|---|------------------|-----------------|---------------|
| | Number Size | Site | Struc | Exter | Mech | Electric Plumbi | Life S | Techr | Speci | Budget | Changes | Budget | Completion | Budget | | Amount | # D | educts | # | NTP Construct | Contract Subst. Com | (close-out) | | | |
| | | | | | | | | | | | | | | Budget | | | | | | | Schedule | | | Contracting | |
| CLOSE-OUT | | | | | | | | | | | | | | | | | | | | | | | | | |
| Blankner K8 | N0023.0 Lg | ✓ | | ✓ | ✓ | ✓ | ✓ | | ✓ | 6,250,000 | - | 6,250,000 | 6,250,000 | - | 5,449,595 | (552,209) | 2 | (1,195,893) | 3 | 03/28/18 | 08/02/19A | 293 | GMP | Williams | BRPH |
| Boone HS | N0031.0 Lg | ✓ | | ✓ | ✓ | √ ✓ | ✓ | | | 23,389,000 | - | 23,389,000 | 23,389,000 | - | 17,189,003 | 220,065 | 2 | (1,829,751) | 4 | 02/12/18 | 08/02/19A | 293 | GMP | Williams | BRPH |
| Catalina ES | N0143.19 Sm | | | | ✓ | | | | | 343,000 | - | 343,000 | 343,000 | - | 271,264 | - | - | - | - | 05/30/19 | 02/28/20A | 83 | GMP | Carrier | n/a |
| Chain of Lakes MS | N0076.0 Int | | | ✓ | ✓ | √ | | | | 1,761,000 | - | 1,761,000 | 1,761,000 | - | 1,501,038 | 12,335 | 1 | (163,083) | 1 | 03/07/18 | 12/12/18A | 526 | GMP | ACY | SGM |
| Citrus ES | N0057.0 Int | ✓ | | ✓ | ✓ | √ | | ✓ | | 1,918,000 | - | 1,918,000 | 1,918,000 | | 1,104,954 | - | - | (119,066) | 2 | 04/19/18 | 08/13/18A | 647 | GMP | Wharton Smith | KBJ |
| Citrus ES | N0057.2 Int | | | | | | | ✓ | | 496,000 | - | 496,000 | 496,000 | | - | - | - | - | - | 01/10/19 | 05/31/19A | 356 | DC | Whitlock | DC |
| College Park MS | N0075.0 Int | √ ✓ | ✓ | ✓ ✓ | ✓ | √ ✓ | ✓ | | ✓ | 1,654,000 | - | 1,654,000 | 1,654,000 | | 1,516,475 | (85,701) | 1 | (322,800) | 1 | 01/18/18 | 08/07/18A | 653 | GMP | Clancy & Theys | MLM-Martin |
| Colonial HS | N0035.0 Lg | ✓ | | 1 1 | ✓ | ✓ | ✓ | | | 6,622,000 | - | 6,622,000 | 6,622,000 | - | 4,126,473 | - | - | (956,891) | 1 | 02/11/19 | 12/20/19A | 153 | GMP | Gilbane | Rhodes Brito |
| Jones HS | D0103.1 Lg | ✓ | | | | | | | | 3,114,000 | - | 3,114,000 | 3,114,000 | • | 2,532,775 | 244,901 | 3 | - | - | 05/24/16 | 08/14/17A | 1,011 | GMP | ACY | Borrelli |
| Lawton Chiles ES | N0060.0 Int | ✓ | | ✓ | ✓ | | | | | 1,899,000 | - | 1,899,000 | 1,899,000 | • | 1,472,031 | 110,000 | 2 | (193,866) | 2 | 04/23/19 | 01/17/20A | 125 | GMP | Wharton Smith | Baker Barrios |
| Liberty MS | N0022.0 Lg | ✓ ✓ | ✓ | ✓ ✓ | ✓ | √ ✓ | ✓ | | ✓ | 9,055,000 | - | 9,055,000 | 9,055,000 | - | 7,401,231 | 172,749 | 8 | (1,263,495) | 2 | 02/09/16 | 02/19/18A | 822 | GMP | Welbro | KBJ |
| Northlake Park ES | N0078.0 Int | | | | ✓ | | | | | 1,361,000 | - | 1,361,000 | 1,361,000 | - | 1,109,804 | - | - | (134,873) | 1 | 04/10/19 | 01/08/20A | 134 | GMP | RL Burns | Matern |
| Ocoee MS | N0026.1 Lg | ✓ | | ✓ | - | √ ✓ | | | ✓ | 5,116,000 | - | 5,116,000 | 5,116,000 | - | 4,019,174 | - | - | (634,444) | 1 | 04/11/19 | 01/16/20A | 126 | GMP | Wharton Smith | KBJ |
| Odyssey MS | N0067.1 Int | ✓ ✓ | | ✓ ✓ | ✓ | ✓ | | | | 2,181,000 | - | 2,181,000 | 2,181,000 | • | 1,965,969 | - | - | (703,648) | 1 | 06/06/17 | 11/30/17A | 903 | GMP | ACY-Albu | KBJ |
| Odyssey MS | N0067.0 Lg | ✓ | | | ✓ | √ | ✓ | ✓ | | 5,521,000 | - | 5,521,000 | 5,521,000 | - | 3,657,577 | - | - | (457,556) | 1 | 02/04/19 | 11/27/19A | 176 | GMP | ACY-Albu | KBJ |
| Pinewood ES | N0095.1 Int | | | | | | | ✓ | | 416,000 | - | 416,000 | 416,000 | - | - | - | - | - | - | 09/09/19 | 10/07/19A | 227 | DC | CCS | DC |
| Southwood ES | N0065.0 Int | ✓ | | | ✓ | √ ✓ | | | | 833,000 | - | 833,000 | 833,000 | - | 456,373 | - | - | (95,000) | 1 | 04/09/19 | 11/20/19A | 183 | GMP | RL Burns | Baker Barrios |
| Timber Creek HS | N0037.2 Lg | ✓ | | ✓ | ✓ | | ✓ | ✓ | ✓ | 17,826,000 | - | 17,826,000 | 17,826,000 | - | 13,982,079 | 102,594 | 4 | (2,735,850) | 2 | 07/05/18 | 04/21/20 | 30 | GMP | Gilbane | Rhodes Brito |
| Winter Park HS | N0066.2 Int | ✓ | | | | | | | | 1,628,000 | - | 1,628,000 | 1,628,000 | - | 1,220,671 | - | - | - | - | 06/30/17 | 08/11/17A | 1,014 | GMP | RL Burns | Avcon |
| | | | | | | | | | | | | | | | | | | | | | | | | | |
| SUBTOTAL (Close-Out) | 19 Projects | 17 | Sites | | | | | | | \$ 91,383,000 | - | \$ 91,383,000 | \$ 91,383,000 | - | \$ 68,976,483 | \$ 224,735 | 23 \$ (1 | 10,806,217) | 23 | | | | | | |
| GRAND TOTAL | 214 Projects | 124 | Sites | | | | | | | • | | | | | | | | • | • | | | • | | | |

Close Out Delays

Blankner K8 - CFI delayed due to reconciliation of final project costs only.

Boone HS – CFI delayed due to reconciliation of final project costs.

Chain of Lakes MS - CFI delayed due to reconciliation of final project costs only.

Citrus ES – CFI delayed due to open/incomplete closeout deliverables and reconciliation of final project costs.

College Park MS - CFI delayed due to reconciliation of final project costs only.

Jones HS - CFI delayed due to reconciliation of final project costs only.

Lakeview MS - CFI delayed due to reconciliation of final project costs only.

Liberty MS - CFI delayed due to reconciliation of final project costs only.

Odyssey MS - CFI delayed due to open/incomplete closeout deliverables and reconciliation of final project costs/time.

Pinewood ES - All base scope of work completed. Digital Curriculum team currently implementing Cohort 7 work associated with added card reader and camera at A/V storage room.

Project Elements

Winter Park HS - CFI delayed due to issues with non-compliant work in place, open closeout deliverables and reconciliation of final project costs.

Wolf Lake ES - CFI delayed due to reconciliation of final project costs only.

1. Capital Renewal is the replacement of major systems and components needed to preserve the efficient operation of school facilities. Capital Renewal funds are intended for Groups G3, G4, G5, and G6 school facilities, and Project Elements greater than \$50,000 in Priorities P1, P2, and P3 (and incidental P4 or P5 Elements).

Multiple Sites:

- 1. Project N0102.0 consists of select roof replacement at College Park MS, Lakeview MS, and Windy Ridge K8.
- 2. Project N0103.0 consists of select roof replacement at Avalon MS and Meadowbrook MS.
- 3. Project N0104.0 consists of select roof replacement at Sadler ES and Windermere ES.
- 4. Project N0106.0 consists of select roof replacement at Ocoee MS and Piedmont Lakes MS



Project Status Summary Report Capital Renewal Projects (Note 1) May 21, 2020

Project Size Key

Lg - Constr. Amount > \$2M

Int - Constr. Amount > \$280K and < \$2M

Sm - Constr. Amount < \$280K

| Project | Ele | mer | ıts |
|---------|-----|-----|-----|
| | | | |

| | Location | Project | - Bu | or or | anical | oing afety | tology | alties | Prior Project | Project Budget | Current Project | Current Estimated Cost At | Variance from Current Project | GMP Amount | Construct Change Ord | | ODP Change Ord | ers | Approved C | onstruction | Number of Days Past Subst. Compl. | Contract Type | CM / GC Firm | AE Firm |
|---|----------|-------------|---------|----------------------------|--------|---------------|--------|--------|------------------|-------------------|--------------------|---------------------------------|-------------------------------|---------------|-------------------------|---|-------------------|-----|------------------|------------------------|---|------------------|-----------------|---------|
| | | Number Size | Site | Struct Exteri nteric | Mechi | lumk ife S | Techn | 9 | Budget | Changes | Budget | Completion | Budget | | Amount | # | Deducts | # | NTP Construct | Contract Subst. Com | (close-out) | .,,,, | | |
| ı | | | 07 12 (| о, <u>ш</u> _ <u>_</u> | Z W | ш | F C | , 0, | | | | | Budget | | | | | | | Schedule | | | Contracting | |

| Location | Proje Number | Explanation of Project Kildner Changes |
|---------------------------|-----------------|---|
| PLANNING PHASE | | |
| Bonneville ES | N0027.2 | Int Budget revised to align with the current approved scope of work which now includes replacement of VAV's in lieu of refurbishment that was considered earlier. |
| Multiple Sites | N0106.0 | Lg Added project |
| DESIGN / PRE-CONSTRUCTION | N PHASE | |
| Riverdale ES | N0064.0 | Lg Budget revised to align with the current approved scope of work which now includes replacement of outside air dampers, exhaust fans, and VFD's in lieu of refurbishment that was considered earlier. |
| CONSTRUCTION PHASE | · | |
| Boone HS | N0031.4 | Lg higher than anticipated gmp vs the estimated cost |

Construction Update as of May 21, 2020

We continue with 13 projects under varying degrees of construction amounting to approx. \$513 M.

Three (3) Comprehensive Projects = \$64,988,000

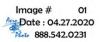
o **Southwest MS** (Comprehensive Renovation)

Received construction NTP in February 2019 and includes 6 phases. The final phase of this project is currently underway, which encompasses renovation of building 300 (classrooms), building 400 (media center), building 500 (art & vo-tech), building 600 (music), remaining site elements, and safety enhancement. Project is on schedule for completion in August 2020.





Southwest Middle School Comprehensive Needs





Acceleration West (Comprehensive Renovation)

Received construction NTP in October 2019 and includes 3 phases. The first phase of this project is currently in progress, which includes renovation of building 100 (administration), building 300 (classrooms), and building 500 (classrooms). This work is on schedule for completion in June 2020.





Acceleration West

Image # 67 Date **04.10.2020**

Meadow Woods MS (Comprehensive Renovation)

Received construction NTP in January 2020 and includes 5 phases. Phase 1, which is currently in progress, includes renovation of building 800 (cafeteria), 700 (gymnasium), 600 (music), and replacement of tennis courts. 20 Classroom along with 2 restroom portables were also added in phase 1 for swing space during construction. This work is on schedule for completion in July 2020.





727.520.8181 www.aerophoto.com Meadow Woods Middle School

Image # 16 Date 04.10.2020



Ten (10) New/Replacement Projects = \$448,295,000

Boone HS – Gymnasium (Replacement)

Received construction NTP in July 2020. HVAC startup has occurred and athletic equipment installation is in progress. Wood flooring is anticipated to begin in the beginning of June. Project is on schedule for completion in July 2020.





Boone High School Gymnasium & Central Energy Plant 04.21.20





o Sunshine Elementary School Site 20-E-SW-4 (South I-Drive area ES relief)

Received construction NTP in May 2019. Permanent power is on, HVAC startup has occurred, and interior finishes are underway. Final inspections will start the first week of May. Phase 1 is on schedule for May completion. Phase 2 traffic signalization extends through June.





SITE 20 PROJECT #19-01-006 4.21.20





Pinar ES (Replacement/Renovation)

Received construction NTP in June 2019. Construction of the new building is forecasted to complete in mid-May, one month behind schedule. Renovation of the existing two buildings are on schedule for completion in July. Site work and play fields will complete in October 2020. Project was constructed behind the existing campus allowing the school to remain in use while the new campus was being constructed.





Pinar Elementary Renovation



04-22-20



o Rolling Hills ES (Replacement/Renovation)

Received construction NTP in June 2019. Permanent power is on, HVAC startup has occurred, and interior finishes are underway. Renovation of the two existing buildings has also begun; final inspections will begin next month. Project is on schedule for completion in June. This project required the existing campus to be demolished before building the new school, and the students were relocated to another campus during construction.





Rolling Hills Elementary



04-21-20



Vista Pointe Elementary School Site 83-E-SE-3 (SE Orlando/Lee Vista area ES relief)

Received construction NTP for the early site package in July 2019 and for the main building package in August 2019. Permanent power is on, HVAC startup has occurred, and interior finishes are underway. Project is on schedule for completion in June.





Site 83-E-SE-3 Elementary School 4.21.20





o Summerlake Elementary School Site 85-E-W-4 (Horizon West/Bridgewater ES relief)

Received construction NTP in July 2019. Permanent power is on, HVAC startup has occurred, and interior finishes are underway. Project is on schedule for completion in June. This campus will open in August with 14 portables; installation is ongoing.







OCPS Site 85-E-W-4



Magnolia School and Learning Center (New/Replacement)

Received construction NTP in July 2019. The new Magnolia School is on schedule for completion in June. Permanent power is on, HVAC startup has occurred, and interior finishes are underway. Preparation for demolition of the old Magnolia School is underway, which will allow construction of the new Learning Center building to commence in the coming months, and complete in May 2021. The balance of the site amenities, including track and play courts, are scheduled to complete July 2021. The Program Management team and the Construction Manager coordinated the construction activities and began the Learning Center foundation and underground work early.





ESE Campus Consolidation





Winegard ES (Replacement/Renovation)

Received construction NTP in July 2019. Construction of the new building is on schedule for completion in June. Permanent power is on, HVAC startup has occurred, and interior finishes are underway. Renovation of the existing two-story building is on schedule for completion in early August. Site work and play fields will complete in November 2020.



o Site 80-H-SW-4 (New Relief HS – Dr. Phillips area)

Received construction NTP for the early site package in September 2019 and for the main building package in December 2019. Tilt wall panels are being erected and structural steel installation is in progress. Several buildings will be dried-in by early June. Project is on schedule for completion in May 2021.





OCPS Site 80H : Job 19666.00 04-21-20





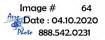
o Site 113-H-W-4 (New Relief HS – Horizon West/Village F area)

Received construction NTP for the early site package in October 2019 and for the main building package in January 2020. Tilt wall panels are being erected. Project is on schedule for completion in May 2021.





Site 113-H-W-4 High School Relief Project





Since Last Report

- o Substantial Completions achieved: Nothing to Report this Month.
- Notice to Proceeds issued:
 - Boone HS Cafeteria Remodeling

Closeout

- We now have (24) projects in closeout. (14) CFI's are going to the board in July highlighted below.
 - Timber Springs MS*
 - OCPS Academic Center for Excellence (ACE) *
 - Ventura ES*
 - Audubon Park School*
 - Lake Como School*
 - Maxey ES*
 - Pine Hills ES*
 - Hidden Oaks ES*
 - Sally Ride ES*
 - Union Park ES*
 - Frangus ES*
 - Hungerford ES*
 - Dover Shores ES/Jackson MS Athletic areas and road re-alignment*
 - Pershing School
 - Castleview ES
 - Horizon West MS
 - Corner Lake MS
 - Lake George ES
 - Sunrise ES
 - Lake Gem ES
 - Colonial HS Auditorium
 - Boone HS Auditorium
 - Deerwood ES
 - Pine Hills Transportation Compound



Note: It has been decided that a project's CFI should not be presented to the Board for approval if a public safety radio frequency assessment has determined that additional measures are warranted.

*Indicates all closeout requirements are complete, aside from the Safety Enhancement measures.

Design

- We currently have (7) projects in the design phase:
 - Orange Technical College / Orlando Campus Comprehensive Renovation
 - Site 132-M-W-4 (Horizon West/Town Center Area) Relief Project
 - Site 43-E-SE-2 (Lake Nona Area ES Relief) Relief Project
 - Site 73-T-W-7 (Replacement Campus for Orange Technical College / Westside Campus)
 Relief Project
 - Site 90-K8-N-7 Relief Project
 - Site 30-E-SE-3 Relief Project
 - Site 89-E-W-4 Relief Project

Capital Renewal Update as of May 21, 2020

There are 30 active projects (16 large, 11 intermediate, 3 small) currently in progress for improvements at 32 sites. Bonneville ES, Boone HS and Piedmont Lakes MS have two (2) projects each and there are four (4) multi-site projects: a 3-Site re-roofing at College Park MS, Lakeview MS, and Windy Ridge K8; a 2-Site Reroofing projects at Avalon MS and Meadowbrook MS; a 2-Site re-roofing at Sadler ES and Windermere ES; and a 2-Site HVAC at Ocoee HS and Piedmont Lakes MS. The estimated total cost for these active projects is \$143.0M, for a net decrease of approximately \$32.3M. The decrease is due to three projects at Howard MS, Three Points ES, and Winter Park HS moving from capital renewal to comprehensive projects, two projects at Catalina ES and Timber Creek HS moving to close-out, and one new 2-Site HVAC project at Ocoee HS and Piedmont Lakes MS since the last report.

Planning

We currently have 11 projects being planned at 16 sites; four (4) projects are multi-site projects, 3 for reroofing at 5 campuses and 1 for HVAC at 2 campuses). This represents a net increase of 1 project since the last report. The current estimated budget for projects being planned is \$36.2M, which is a decrease of \$15.3M from the last report. One multiple sites project was added at *Ocoee HS* (CEP Renovation) and *Piedmont Lakes MS* (HVAC), and three projects were converted from Capital Renewal to Comprehensive renovations, which accounts for the net budget decrease.

Design commencement is expected in the next three months for the following projects:

- Multiple Site Roofing at 03-Sites (College Park MS, Lakeview MS, Windy Ridge K8)
- Multiple Site Roofing at 02-Sites (Avalon MS, Meadowbrook MS)
- Multiple Site Roofing at 02-Sites (Sadler ES, Windermere ES)
- Bonneville ES Phase II HVAC
- Colonial HS Phase III HVAC and Electrical
- Glenridge MS Multi-System Capital Renewal
- Lake Sybelia ES CEP Renovation

Pre-planning scope development continues for other capital renewal projects with an expected total cost of approximately \$120M for FY21.

Design

We currently have 7 projects in design at 7 sites, which is a decrease of 2 projects from the last report. *Boone HS* (Cafeteria Remodeling) and *Piedmont Lakes MS* (Handrails, Interior, and Technology) commenced construction.

We are finalizing the Guaranteed Maximum Price (GMP) proposals for the following projects:

- Boone HS Softball Field Improvements
- Freedom HS HVAC and Controls
- Lakeville ES / Riverdale ES a bundled HVAC system renewal project

Construction for these is expected to commence in May. Construction documents for *Ridgewood Park ES* Paving have been completed and submitted to BCCO and the Office of the Fire Marshall for review and permitting. Construction commencement is expected in June 2020. Design work continues on *Bonneville ES* Phase I – Envelope and Electrical. Construction commencement for this project is scheduled for September 2020.

The total budget for projects in design is \$16.1M, which is a decrease of \$3.5M due to 2 projects moved to construction and a budget adjustment for the Lakeville ES / Riverdale ES bundled HVAC project.



Construction

We currently have 12 projects in construction at 12 sites, which is no net change from the last report. These include 8 large, 2 intermediate and 1 small projects with a total budget of \$90.7M. Two (2) projects, *Boone HS* (Cafeteria Remodeling) and *Piedmont Lakes MS* (Handrail, Interior, and Technology) commenced construction, while two (2) projects at *Catalina ES and Timber Creek HS* achieved substantial completion. The total estimated cost of projects in construction decreased by a net \$3.4M, due to the referenced projects commencing construction and achieving substantial completion, and a budget revision for *Boone HS* Cafeteria Renovation.

Projects at Jones HS, Olympia HS and Timber Creek HS exceed \$10M in construction costs; a detailed scope description for each is included with this report.

All active projects in construction are expected to be completed in 2020

Overall Program

The included Capital Renewal Forecast indicates a balance of unused capital renewal funds through the end of FY 2020 of approximately \$66M. Included in the forecast is the addition of up to \$10M of new projects in FY20. Additionally, up to \$120M of new projects in FY 2021 are currently under evaluation by the OCPS Program Management team.

Capital Renewal Update as of May 21, 2020 Changes since 3/19/20

Planning

- Added to Planning
 - Multiple Sites (Ocoee HS & Piedmont Lakes MS) N0106.0 HVAC at 02-Sites
- Projects removed (converted to Comprehensive projects)
 - o Howard MS N0089.0 HVAC, Env, Plbg
 - o Three Points ES N0092.0 Paving, Minor HVAC, Elect, Int
 - Winter Park HS N0093.0 HVAC, Plbg, Int, FA

Design

- Moved to Construction
 - Boone HS N0031.4 Cafeteria Remodeling
 - o Piedmont Lakes MS N0029.0 Handrails, Int, Tech

Construction

- Moved from Design
 - Boone HS N0031.4 Cafeteria Remodeling
 - o Piedmont Lakes MS N0029.0 Handrails, Int, Tech
- Moved to Closeout
 - o Catalina ES N0143.19 Chiller Replacement
 - o Timber Creek HS N0037.2 Campus-Wide CR

Close-out

- Moved from Construction
 - o Catalina ES N0143.19 Chiller Replacement
 - Timber Creek HS N0037.2 Campus-Wide CR
- Moved to Complete
 - Castle Creek ES N0143.10 Chiller Replacement
 - o Citrus ES N0057.1 Bldg. Envelope/Intercom System
 - Edgewater HS N0143.21 Chillers R'newal (1, 2, 3, 4)
 - Union Park MS N0143.18 Chiller Replacement
 - Wekiva HS N0143.20 Chiller R'newal

Complete

- Moved from Closeout
 - Castle Creek ES N0143.10 Chiller Replacement
 - o Citrus ES N0057.1 Bldg. Envelope/Intercom System
 - o Edgewater HS N0143.21 Chillers R'newal (1, 2, 3, 4)
 - Lakeview MS N0041.2 HVAC Controls
 - o Union Park MS N0143.18 Chiller Replacement
 - Wekiva HS N0143.20 Chiller R'newal
 - Wolf Lake ES N0085.0 New CEP



Capital Renewal Update as of May 21, 2020 Active Projects With Construction Cost Exceeding \$10M

Timber Creek High School Campus-wide Capital Renewal Project Guaranteed Maximum Price: \$13,982,080 (not including radio communications)

Building Envelope Renovations

- Complete roof replacement, all buildings
- Roof drain replacement in conjunction with roof replacement
- New lightning protection system
- Wall crack repairs at the Central Energy Plant (CEP)

Heating, Ventilating and Air Conditioning (HVAC) Renovations

- Replacement of all air-handling units (AHUs), campus-wide (47 AHUs)
- Addition of bi-polar ionization to select AHUs in conjunction with AHU replacement
- Replacement of HVAC duct work within mechanical rooms
- Replacement of all rooftop mechanical equipment (exhaust fans, air intakes)
- Variable frequency drive (VFD) replacements for AHUs and pumps
- Replacement of heating hot water piping and valves, campus-wide
- Replacement of condenser and chilled water pumps, boilers, condenser water piping and condenser water treatment at the Central Energy Plant (CEP)
- Replacement of the existing building automation system (BAS), campus-wide
- Rebalancing of all HVAC systems

Low-voltage System Improvements

- Replacement of the campus intercom system
- Replacement of the gymnasium sound system
- Replacement of the cafeteria sound reinforcement system

Safety and Security

- Fire alarm system replacement
- Intrusion detection system replacement
- Security camera system replacement
- Security camera system expansion (alternate funding)
- Radio communications enhancement



Capital Renewal Update as of February 20, 2020 Active Projects With Construction Cost Exceeding \$10M

Olympia High School Campus-wide Capital Renewal Project Guaranteed Maximum Price: \$13,232,880 (not including radio communications)

Building Envelope Renovations

- Complete roof replacement (2 buildings) or new roof membrane (8 buildings), campus-wide
- Roof drain repair or replacement in conjunction with roof replacement
- New lightning protection system
- Sealant replacement at all sidewalk to wall transitions
- Sealant replacement at all tilt wall panel joints
- Wall crack and concrete spalling repairs at building 1100 and the cooling tower yard

Heating, Ventilating and Air Conditioning (HVAC) Renovations

- Replacement of all air-handling units (AHUs), campus-wide (49 AHUs)
- Addition of bi-polar ionization to select AHUs in conjunction with AHU replacement
- Replacement of HVAC duct work within mechanical rooms
- Variable frequency drive (VFD) replacements for AHUs and pumps
- Replacement of heating hot water piping and valves, campus-wide
- Replacement of cooling towers, condenser and chilled water pumps, boilers, condenser water piping and condenser water treatment at the Central Energy Plant (CEP)
- Replacement of the existing building automation system (BAS), campus-wide
- Rebalancing of all HVAC systems

Low-voltage System Improvements

- Replacement of the campus intercom system
- · Replacement of the gymnasium sound system

Safety and Security

- Fire alarm system replacement
- Security camera system replacement
- Security camera system expansion (alternate funding)
- Radio communications enhancement



Capital Renewal Update as of February 20, 2020 Active Projects With Construction Cost Exceeding \$10M

Jones High School Campus-wide Capital Renewal Project Guaranteed Maximum Price (proposed): \$13,641,302

Structural Repairs

Exterior stair replacement at three locations

Building Envelope Renovations

- Sealant replacement at exterior openings
- Sealant replacement at all tilt wall panel joints
- Stucco and EIFS repairs at all buildings
- Exterior painting (alternate funding)
- Exterior walkway traffic coating
- Roof replacement at exterior stair towers

Heating, Ventilating and Air Conditioning (HVAC) Renovations

- Replacement or refurbishment of all air-handling units (AHUs), campus-wide
- Conversion of select building HVAC systems to ducted, variable air volume (VAV) systems
- Replacement of chilled water valves, exhaust fans and outside air dampers
- Replacement of the Central Energy Plant (CEP), including new air cooled chillers, chilled water pumps, piping, and electrical system
- Replacement of the existing building automation system (BAS), campus-wide
- Rebalancing of all HVAC systems

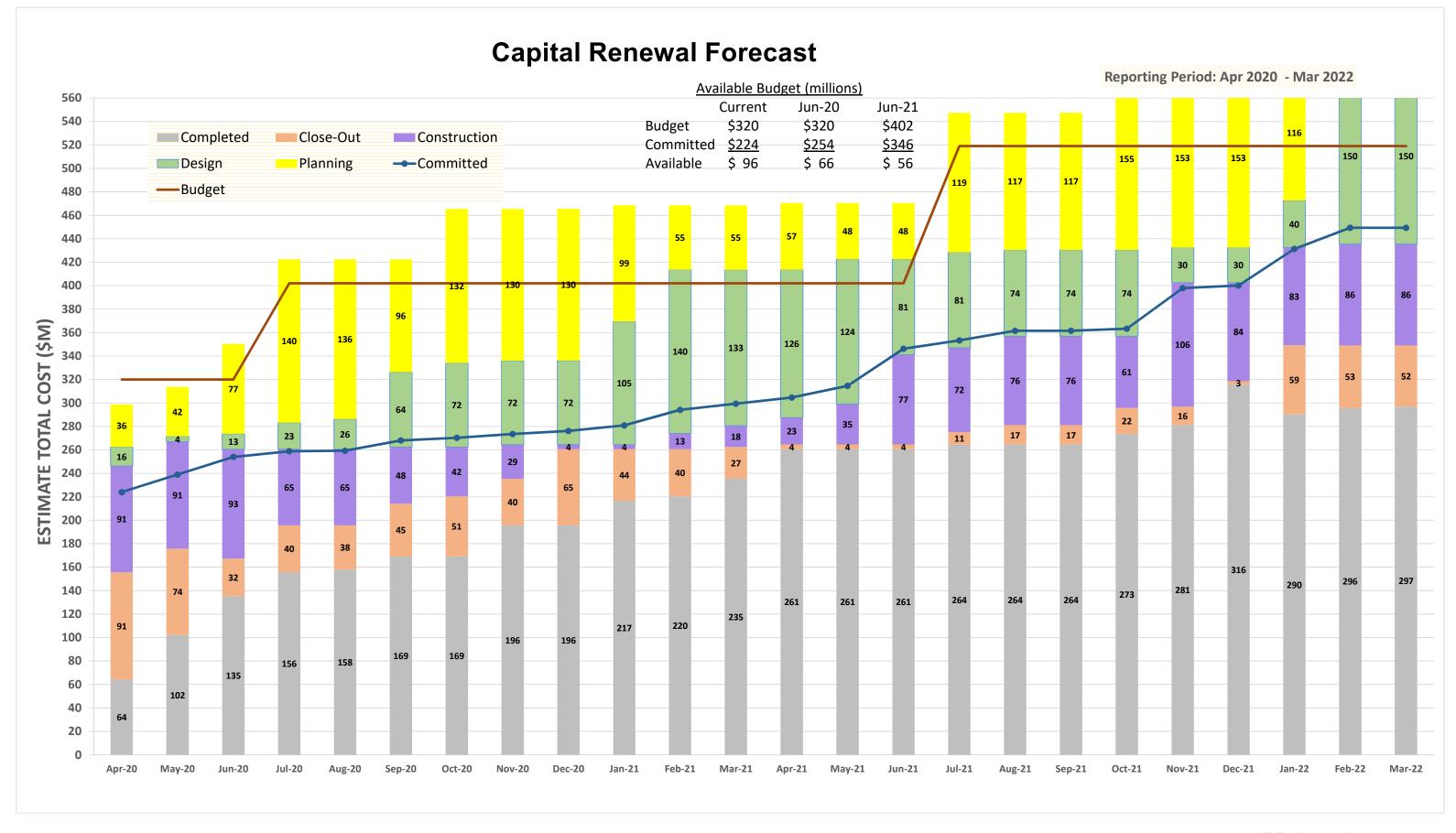
Low-voltage System Improvements

- Replacement of the campus intercom system
- Replacement of the gymnasium sound system
- · Replacement of the cafeteria sound reinforcement system

Safety and Security

- Fire alarm system replacement
- Intrusion detection system replacement
- Radio communications enhancement





Change Orders Report

Facilities & Construction Contracting February 2020

There are no significant change orders or amendments to report for the month of February 2020.

Change Orders Report

Facilities & Construction Contracting March 2020

| Southwest | Installation of | Walker & | Agreement No. | Change | \$319,252 | Board / | 3/26/20 |
|-----------|-------------------|----------|---------------------|-----------|-----------|------------|---------|
| MS | safety | Company, | 17CM13SCONWALKER | Order No. | | John T. | |
| | enhancement | Inc. | for Construction | 04 | | Morris, | |
| | distributed | | Management Services | to GMP | | Chief | |
| | antenna system | | RFQ No. 17CM13 | 01 | | Facilities | |
| | adding Phase 3 to | | | | | Officer | |
| | project and 18 | | | | | | |
| | days time | | | | | | |
| | extension for | | | | | | |
| | comprehensive | | | | | | |
| | project. | | | | | | |

There are no significant amendments to report for the month of March 2020.

| CONTRA | CTS AMENDED | | | | | | |
|------------|----------------|--|---|---|---------------------|--|--------------|
| ITEM NO | SCHOOL | REASON FOR CHANGE | NAME OF FIRM | DESCRIPTION OF SERVICES | AMENDMENT AMOUNT | APPROVAL REQUIRED | CPSC DATE |
| 1 | Colonial HS | Staffing modification for auditorium/music buildings, on-site replacement project. | Gilbane Building Company | Amendment No. 03 to Agreement No. 17CM18SCONGILBANE for Construction Management Services RFQ No. 17CM18 | \$0 | Sr. Construction Director | 2/6/20 |
| 2 | Corner Lake MS | Reconciliation of DCD 01 (\$600.00) for electric water coolers and DCD 02 (\$29,850.00) for safety enhancement distributed antenna system, comprehensive project. (additional Est. Constr. Cost \$564,000.00) | C. T. Hsu & Associates, P.A. | Amendment No. 02 to Agreement No. 1613SCONCTHSU for Architectural & Engineering Services RFQ No. 1613PS | \$30,450 | Sr. Facilities Executive Director | 2/13/20 |
| 3 | District-Wide | Consent to assignment of contract rights and obligations to Gallagher Bassett Services, Inc. due to acquisition for environmental consulting services continuing contract. | EE&G Environmental Services, LLC | Amendment No. 03 to Agreement No. 1717CCONEE&G for Environmental Consulting Services RFQ No. 1717PS | \$0 | Superintendent / John T. Morris, Chief Facilities Officer | 2/13/20 |
| 4 | District-Wide | Consent to assignment of contract rights and obligations to T2 UES, Inc. due to decentralization to separate utility engineering, surveying and related services lines of business for surveying services continuing contract. | Cardno, Inc. | Amendment No. 03 to Agreement No. 1523CCONCARDNO for Surveying Services RFQ No. 1523PS | \$0 | Superintendent / John T. Morris, Chief Facilities Officer | 2/27/20 |
| 5 | District-Wide | Staffing schedule modification to update staff positions and add new sub-consultants to support projects for continuing contract. | Brindley Pieters & Associates, Inc. | Amendment No. 03 to Agreement No. 1306CCONBRINDLEY for Structural Engineering Services RFQ No. 1306PS | \$0 | Sr. Construction Director | 2/20/20 |
| 6 | District-Wide | Staffing schedule modification to update staff positions add new subconsultants to support projects for continuing contract. | Brindley Pieters & Associates, Inc. | Amendment No. 03 to Agreement No. 1515CCONBRINDLEY for Civil Engineering Services RFQ No. 1515PS | \$0 | Sr. Construction Director | 2/20/20 |
| | | | | | | | nge County |
| | | | Page 44 o | of 59 | | Pub | lic Schools |

| TEM NO | CONTRA | ACTS AMENDED | | | | | | |
|--|------------|-------------------|--|--------------|---|----------|--------------------|--------------|
| Site 37-M-SW-4* Site 37-M-SW-4* Nover crowing for prototype new school relief project. (additional Est. Constr. Cost \$100,000.00) 8 Horizon West MS Site 37-M-SW-4* Site 37-M-SW-4* Phorizon West MS Site 37-M-SW-4* Site 37-M-SW-4* Site 37-M-SW-4* Nover computer workstations not included in original laboratory computer workstations not included in original infrastructure requirements for prototype new school relief project. (additional Est. Constr. Cost \$300,000.00) Harvard Jolly, Inc. 16 May 18 Ms Additional design service reconciliation of DCD 01 (\$12,310.02) to modify existing lighting design to light menting diode), DCD 02 (\$500.00) to update and modify construction contract documents for electric water coolers with bottler fillers at cafeteria and adjacent to locker rooms, and DCD 03 (\$29,864.95) for code complaint implementation of safety enhancement Group Enhancement Group Enhancement Group 6** No. 16 Middle School Safety Enhancement Group 6** No. 10 Middle School Safety Enhancement Group 6** Additional Est. Constr. Cost \$300,000.00) No. 10 Middle School Safety Enhancement Group 6** No. 10 Mid | ITEM NO | SCHOOL | | | SERVICES | | _ | CPSC DATE |
| Site 37-M-SW-4 agricultural laboratory computer workstations not included in original infrastructure requirements for prototype new school relief project. (additional Est. Constr. Cost \$8.000.00) Horizon West MS Site 37-M-SW-4 agricultural shore and stational design service reconcilitation of DCD 01 (\$12,310.02) to modify existing ighting design to light emitting diode). DCD 02 (\$600.00) to update and modify construction contract documents for electric water coolers with bottle fillers at caleteria and adjacent to locker rooms, and DCD 30 (\$23,854.95) for code complaint implementation of safety enhancement distributed antenna system for prototype new school relief project. (additional Est. Constr. Cost \$50.000.00) Middle School Safety Additional design to add Gotha MS to scope for code complaint implementation of distributed antenna system for life safety project. (additional Est. Constr. Cost \$50.000.00) Middle School Safety Cost \$300.000.00) Middle School Safety Cost \$300.000.00) Middle School Safety Cost \$300.000.00) Additional design to add Gotha MS to scope for code complaint implementation of distributed antenna system for life safety project. (additional Est. Constr. Cost \$50.000.00) Additional design to add Gotha MS to scope for code complaint implementation of distributed antenna system for life safety project. (additional Est. Constr. Cost \$50.000.00) Cost \$300.000.00) | 7 | Site 37-M-SW-4* | new bicycle storage area due to over crowing for prototype new school relief project. (additional Est. Constr. Cost \$100,000.00) | Inc. | Agreement No. 16RU28SCONHARVARD for Architectural & Engineering Services | | | 2/6/20 |
| Site 37-M-SW-4* reconcilitation of DCD 01 (\$12,310.02) to modify existing lighting design to light emitting diode), DCD 02 (\$600.00) to update and modify construction contract documents for electric water coolers with bottle fillers at cafeteria and adjacent to locker rooms, and DCD 03 (\$29,854.95) for code complaint implementation of safety enhancement distributed antenna system for priototype new school relief project. (additional Est. Constr. Cost \$50,000.00) Middle School Safety Enhancement-Group 6* Middle School Safety Enhancement-Group 6* Middle School Safety Enhancement for it is safety project. (additional Est. Constr. Cost \$50,000.00) Design Change Directive No. 0. 15 No. | | Site 37-M-SW-4* | add power drops to existing agricultural laboratory computer workstations not included in original infrastructure requirements for prototype new school relief project. (additional Est. Constr. Cost \$8,000.00) | Inc. | Agreement No. 16RU28SCONHARVARD for Architectural & Engineering Services RFQ No. 16RU28 | | Director | 2/6/20 |
| Enhancement-Group 6* MS to scope for code compliant implementation of distributed antenna system for life safety project.(additional Est. Constr. Cost \$300,000.00) Engineering, Inc. Inc. Services RFQ No. 1514PS Executive Director No. 01 to Work Authorization No. 1514057 for Mechanical, Electrical & Plumbing Engineering Services RFQ No. 1514PS | 9 | Site 37-M-SW-4* | reconciliation of DCD 01 (\$12,310.02) to modify existing lighting design to light emitting diode), DCD 02 (\$600.00) to update and modify construction contract documents for electric water coolers with bottle fillers at cafeteria and adjacent to locker rooms, and DCD 03 (\$29,854.95) for code complaint implementation of safety enhancement distributed antenna system) for prototype new school relief project. (additional Est. Constr. Cost | Inc. | Agreement No. 16RU28SCONHARVARD for Architectural & Engineering Services RFQ No. 16RU28 | | Chief Facilities | 2/6/20 |
| | 10 | Enhancement-Group | Additional design to add Gotha MS to scope for code compliant implementation of distributed antenna system for life safety project.(additional Est. Constr. | Engineering, | No. 01 to Work Authorization No. 1514057 for Mechanical, Electrical & Plumbing Engineering Services | \$31,290 | Executive Director | 2/6/20 |
| Page 45 of 59 Page 45 of 59 Page 45 of 59 | | | | | | | | |

| CONTRA | ACTS AMENDED | | | | | | |
|--------|--------------------|---|------------------|---|-----------|-------------------|---------|
| ITEM | SCHOOL | REASON FOR CHANGE | NAME OF FIRM | DESCRIPTION OF | AMENDMENT | APPROVAL | CPSC |
| NO | | | | SERVICES | AMOUNT | REQUIRED | DATE |
| 11 | Middle School Site | Modification to correct | Professional | Amendment No. 01 to Work | \$435 | Director, Real | 2/20/20 |
| | 132-M-W-4* | mathematical error in | Service | Authorization No. 1517242 | | Estate Management | |
| | | compensation table of | Industries, Inc. | for Geotechnical & | | | |
| | | initial contract document for real | | Environmental Services | | | |
| 12 | Riverdale ES & | property project. | Matern | RFQ No. 1517PS | \$16,723 | Sr. Construction | 2/6/20 |
| 12 | Lakeville ES | Additional design services for code compliant | Professional | Design Change Directive No. 02 to Agreement No. | \$10,723 | Director | 2/6/20 |
| | Lakeville E3 | implementation | Engineering, | 1901SCONMATERN | | Director | |
| | | of safety enhancement | Inc. | for Architectural & | | | |
| | | distributed antenna | | Engineering Services | | | |
| | | system at Riverdale ES | | RFQ No. 1901PS | | | |
| | | for HVAC renovation, | | · | | | |
| | | capital renewal project | | | | | |
| | | (additional Est. Constr. Cost | | | | | |
| | | \$309,000.00) | | | | | |
| 13 | Rolling Hills ES | Contract modification to correct | Zyscovich, Inc. | Amendment No. 01 to | \$0 | Sr. Construction | 2/13/20 |
| | | scrivener's error in the | | Agreement No. | | Director | |
| | | compensation | | 1805SCONZYSCOVICH for | | | |
| | | schedule for building 8 and 9 renovation, | | Architectural & Engineering Services | | | |
| | | comprehensive project. | | RFQ No. 1805PS | | | |
| 14 | Timber Springs MS | Additional laboratory testing to | Ardaman & | Amendment No. 03 to Work | \$4,557 | Sr. Construction | 2/20/20 |
| | Site 21-M-E-2* | confirm compliance with project | Associates, Inc. | Authorization No. 0803446 | ψ 1,001 | Director | 2,20,20 |
| | Site 21-IVI-E-2 | specifications due to | , | for Construction Material | | | |
| | | extended durations for | | Testing Services | | | |
| | | prototype new school | | RFQ No. 0803PS | | | |
| | | relief project. | | | | | |
| 15 | Winegard ES | Staffing modifications for | Williams | Amendment No. 02 to | \$0 | Sr. Construction | 2/13/20 |
| | Replacement | prototype new school | Company | Agreement No. | | Director | |
| | | replacement project. | Building | 18CM09SCONWILLIAMS | | | |
| | | | Division, Inc. | for Construction Management Services RFQ | | | |
| | | | | No. 18CM09 | | | |
| | | | | INO. TOCIVIOS | | | |

^{*}Not Funded by Sales Tax or Capital Renewal



COVE Report for February 2020

| CHANG | E ORDERS APPROVE | | | _ | | | | |
|-------|--|---|--|---|--|-------------|--|----------|
| ITEM | SCHOOL | REASON FOR CHANGE | NAME OF | DESCRIPTION OF | DOC # | C.O. AMOUNT | APPROVAL | CPSC |
| NO | | | FIRM | | | | REQUIRED | DATE |
| 1 | Colonial HS | Seven (7) days extension due to move-out delays and remediation of old music building for auditorium building and demolition of music building, on-site replacement project. | Gilbane Building Company | Agreement No. 17CM18SCONGILBANE for Construction Management Services RFQ No. 17CM18 | Change Order No. 05 to GMP AM 02 | \$0 | Sr. Construction Director | 2/13/20 |
| 2 | Colonial HS | Sixty-one (61) days time extenstion due to delay in auditorium temporary certification of occupancy for auditorium building and demolition of music building, on-site replacement project. | Gilbane Building Company | Agreement No. 17CM18SCONGILBANE for Construction Management Services RFQ No. 17CM18 | Change Order No. 04 to GMP AM 02 | \$33,785 | John T. Morris, Chief Facilities Officer | 2/6/20 |
| 3 | Facilities Building 100A [*] | Installation of snap trim window anchoring system to secure windows throughout building for HVAC system replacement and upgrade, life safety project. | Clancy & Theys Construction Co. | Work Authorization No. 12CM14068C for Construction Management Services RFQ No. 12CM14 | Change Order No. 04 | \$20,048 | Sr. Facilities Director, Maintenance | 2/6/20 |
| 4 | Frangus ES Replacement | GMP reconciliation for prototype new school replacement project. | Williams Company Building Division, Inc. | Agreement No. 16CM17SCONWILLIAMS for Construction Management Services RFQ No. 16CM17 | Change Order No. 04 to GMP AM 02 | (\$360,059) | John T. Morris, Chief Facilities Officer | 2/6/20 |
| 5 | High School Site 80-H- SW-4* | Cost associated with onsite traffic modifications per the County's Design Review due to design completed for parkway extension before school design activities started for early site package, prototype new school relief project. | James B. Pirtle Construction Company, Inc. d/b/a Pirtle Construction Company | Agreement No. 18CM27SCONPIRTLE for Construction Management Services RFQ No. 18CM27 | Change Order No. 03 to GMP AM 01 | \$46,027 | John T. Morris, Chief Facilities Officer | 2/6/20 |
| 6 | Hungerford ES Replacement | Reconciliation of CCD 01 (\$34,455.05) for building pad required for placement of four (4) existing portables for prototype new school replacement | Gilbane Building Company | Agreement No. 16CM25SCONGILBANE for Construction Management Services RFQ No. 16CM25 | Change Order No. 06 to GMP 01 | \$34,455 | Sr. Facilities Executive Director | 2/6/20 |
| | | project. | | Dana 47 : 550 | | | | Schools |
| | | | | Page 47 of 59 | | | - Public | 20110012 |

COVE Report for February 2020

| CHANG | CHANGE ORDERS APPROVED | | | | | | | | | | | |
|-------|--|--|---|--|--|-------------|--|-----------|--|--|--|--|
| ITEM | SCHOOL | REASON FOR CHANGE | NAME OF | DESCRIPTION OF | DOC# | C.O. AMOUNT | APPROVAL | CPSC | | | | |
| NO | | | FIRM | | | | REQUIRED | DATE | | | | |
| 7 | OCPS Academic Center for Excellence Site 131-PS8-SW-5 | Final GMP reconciliation for new school relief project. | Williams Company Building Division, Inc. | Agreement No. 14CM32SCONWILLIAMS for Construction Management Services RFQ No. 14CM32 | Change Order No. 10 to GMP AM 01 | (\$483,357) | John T. Morris, Chief Facilities Officer | 2/6/20 | | | | |
| 8 | Pine Hills Bus Depot [*] | Reconciliation of CCD 06 (\$22,709.28) for electrical and data revisions in maintenance building for comprehensive project. | Ajax Building Corporation | Agreement No. 1510DBSCONAJAX for Design Build Services RFQ No. 1510DB | Change Order No. 06 to GMP AM 02 | \$22,709 | Sr. Construction Director | 2/13/20 | | | | |
| 9 | Pine Hills Bus Depot [*] | Reconciliation of CCD 07 (\$12,976.02) for installation of custom modular casework supervisor workstation in maintenance building due to original layout not suitable for workstation and details not identified during design review for comprehensive project. | Ajax Building Corporation | Agreement No. 1510DBSCONAJAX for Design Build Services RFQ No. 1510DB | Change Order No. 07 to GMP AM 02 | \$12,976 | Sr. Construction Director | 2/13/20 | | | | |
| 10 | Pine Hills Bus Depot [*] | Installation of twenty (20) light fixtures within maintenance bays to correct deficiency due to work lighting levels not provided in six (6) areas for comprehensive project. | Ajax Building Corporation | Agreement No. 1510DBSCONAJAX for Construction Management Services RFQ No.1510DB | Construction Change Directive No. 09 to GMP AM 02 | \$0 | Sr. Construction Director | 2/13/20 | | | | |
| 11 | Sally Ride ES | Final GMP reconciliation for comprehensive project. | Charles Perry Construction, Inc. | Agreement No. 16CM07SCONCHARLES for Construction Management Services RFQ No.16CM07 | Change Order No. 07 to GMP AM 03 | (\$262,983) | John T. Morris, Chief Facilities Officer | 2/6/20 | | | | |
| 12 | Timber Creek HS | Cost associated with adding fire alarm conduit runs and devices for buildings 9 (locker rooms), 10 (concession/public bathrooms) and 177 days time extension for select existing building systems renovation, capital renewal project. | Gilbane Building Company | Agreement No. 14CM17SCON003GILBANE for Construction Management Services RFQ No. 14CM17 | Change Order No. 05 to GMP AM 01 | \$8,414 | Board / John T. Morris, Chief Facilities Officer | 2/6/20 | | | | |
| | | | | | | | | ge County | | | | |
| | | | | Page 48 of 59 | | | | c Schools | | | | |

COVE Report for February 2020

| CHANG | CHANGE ORDERS APPROVED | | | | | | | | | | |
|----------|------------------------|--|--------------------------|--|-------------------------------|---------------------|------------------------------|-----------------|--|--|--|
| ITEM | SCHOOL | REASON FOR CHANGE | NAME OF | DESCRIPTION OF | DOC# | C.O. AMOUNT | APPROVAL | CPSC | | | |
| NO 13 | Timber Creek HS | Reconciliation of CCD 02 | FIRM Gilbane | Agreement No. | Change Order | \$49,980 | REQUIRED John T. Morris, | DATE 2/13/20 | | | |
| | Timber Greek Tie | (\$49,980.39) for new fire | Building | 14CM17SCON003GILBANE | No. 04 to GMP | ψ 10,000 | Chief Facilities | 2,10,20 | | | |
| | | alarm system with voice evacuation campus-wide | Company | for Construction Management Services | AM 01 | | Officer | | | | |
| | | revisions and twenty 20 | | RFQ No. 14CM17 | | | | | | | |
| | | days time extension to | | | | | | | | | |
| | | address scope changes as a result of new design not | | | | | | | | | |
| | | per 2017 code for select | | | | | | | | | |
| | | existing building systems | | | | | | | | | |
| | | renovation, capital renewal project. | | | | | | | | | |
| 14 | Water Spring ES | Final GMP reconciliation | Welbro | Agreement No. | Change Order | (\$410,067) | John T. Morris, | 2/6/20 | | | |
| | Site 49-E-W-4* | for prototype new school | Building Corporation, | 17CM12SCONWELBRO for Construction Management | No. 09 to GMP AM01 | | Chief Facilities Officer | | | | |
| | | relief project. | Inc. | Services | AIVIUT | | Officer | | | | |
| | | | | RFQ No. 17CM12 | | | | | | | |
| 15 | Water Spring ES | Six (6) days time extension due to delay in processing | Welbro Building | Agreement No. 17CM12SCONWELBRO for | Change Order No. 06 to GMP | \$0 | Sr. Construction Director | 2/13/20 | | | |
| | Site 49-E-W-4* | the temporary certificate of | Corporation, | Construction Management | AM 01 | | Director | | | | |
| | | occupancy for new school | Inc. | Services | | | | | | | |
| | | relief project. | | RFQ No. 17CM12 | | | | | | | |
| | | | | | | | | | | | |
| | | | | | | | | | | | |
| | | | | | | | | | | | |
| | | | | | | | | | | | |
| | | | | | | | | | | | |
| 16 | Water Spring ES | Reconciliation of CCD No | Welbro | Agreement No. | Change Order | \$16,994 | Sr. Construction | 2/20/20 | | | |
| | Site 49-E-W-4* | 1 (\$29,850.00) for cost associated with | Building Corporation, | 17CM12SCONWELBRO for Construction Management | No. 05 to GMP AM 01 | | Director | | | | |
| | | maintaining temporary | Inc. | Services | AWIOI | | | | | | |
| | | easement established | | RFQ No. 17CM12 | | | | | | | |
| | | between school board and developer until available | | | | | | | | | |
| | | use of permanent road for | | | | | | | | | |
| | | prototype new school relief | | | | | | | | | |
| 17 | Windermere HS | project. Final GMP reconciliation | Wharton-Smith, | Work Authorization No. | Change Order | (\$343,842) | John T. Morris, | 2/6/20 | | | |
| '' | Safety | for distributed antenna | Inc. | 12CM14075B for | No. 04 | (ψοτο,υτ <i>Σ</i>) | Chief Facilities | 2,0,20 | | | |
| | Enhancement* | system, life safety project. | | Construction Management | | | Officer | | | | |
| | | | | Services RFQ No. 12CM14 | | | OF Orong | e County | | | |
| <u> </u> | | 1 | l | Page 49 of 59 | 1 | I | Pis Dublic | Schools | | | |
| | | | | | | | - I ubiic | Jenous | | | |

| CHANG | SE ORDERS APPROVE | D | | | | | | |
|------------|-------------------------------------|---|---|---|--|---------------|---|--------------|
| ITEM NO | SCHOOL | REASON FOR CHANGE | NAME OF FIRM | DESCRIPTION OF | DOC# | C.O. AMOUNT | APPROVAL REQUIRED | CPSC DATE |
| 18 | Windermere HS Safety Enhancement | Reconciliation of CCD 01 (\$500,000) for the use of electrical allowances for distributed antenna system) for life safety project. | Wharton-Smith, Inc. | Work Authorization No. 12CM14075B for Construction Management Services RFQ No. 12CM14 | Change Order No. 03 | \$0 | Sr. Construction Director | 2/13/20 |
| 19 | Winegard ES Replacement | Eight (8) days time extension due to delay in issuance of notice to proceed for new school replacement project. | Williams Company Building Division, Inc. | Agreement No. 18CM09SCONWILLIAMS for Construction Management Services RFQ No. 18CM09 | Change Order No. 02 to GMP AM 01 | \$0 | Sr. Construction Director | 2/13/20 |
| TRANS | ACTIONAL CHANGE C | RDERS | | | | | , | |
| ITEM NO | SCHOOL | REASON FOR CHANGE | NAME OF FIRM | DESCRIPTION OF | DOC # | C.O. AMOUNT | APPROVAL REQUIRED | CPSC DATE |
| 20 | Acceleration East | Estimated ODP for existing roof, roof top units, controls, and lightning protection replacement, capital renewal project. | Clancy & Theys Construction Co. | Agreement No. 18CM12SCONCLANCY for Construction Management Services RFQ No. 18CM12 | Change Order No. 01 to GMP AM 01 | (\$564,883) | John T. Morris, Chief Facilities Officer | 2/6/20 |
| 21 | Boone HS | Final reconciliation of ODP for main package select renovations, building, systems upgrade and replacement, capital renewal project. | Williams Company Building Division, Inc. | Agreement No. 14CM06SCON002WILLIAMS for Construction Management Services RFQ No. 14CM06 | Change Order No. 05 to GMP AM 03 | \$150,025 | Behalf of John T. Morris, Chief Facilities Officer | 2/20/20 |
| 22 | Colonial 9th Grade Center | Estimated ODP for campus components and systems replacement, site renovation capital renewal project. | T & G Corporation d/b/a T & G Constructors | Agreement No. 15CM12SCONT&G for Construction Management Services RFQ No. 15CM12 | Change Order No. 01 to GMP AM 02 | (\$1,399,041) | John T. Morris, Chief Facilities Officer | 2/13/20 |
| 23 | Colonial HS | ODP reconciliation of early package demolition of existing auditorium building and portable classrooms, auditorium/music buildings on-site replacement project. | Gilbane Building Company | Agreement No. 17CM18SCONGILBANE for Construction Management Services RFQ No. 17CM18 | Change Order No. 02 to GMP AM 01 | \$15,000 | John T. Morris, Chief Facilities Officer | 2/6/20 |
| 24 | Corner Lake MS | Final ODP reconciliation for comprehensive project. | Wharton-Smith, Inc. | Agreement No. 16CM14SCONWHARTON for Construction Management Services RFQ No. 16CM14 | Change Order No. 07 to GMP AM 01 | \$894,313 | Behalf of John T. Morris, Chief Facilities Officer Orange | 2/20/20 |

| TRANS | TRANSACTIONAL CHANGE ORDERS | | | | | | | | | |
|-------|---|---|--|--|--|----------------|--|---------|--|--|
| ITEM | SCHOOL | REASON FOR CHANGE | NAME OF | DESCRIPTION OF | DOC# | C.O. AMOUNT | APPROVAL | CPSC | | |
| NO | | | FIRM | | | (\$ (=== ===) | REQUIRED | DATE | | |
| 25 | Discovery MS | Estimated ODP for select renovation of existing building systems, capital renewal project. | Gilbane Building Company | Agreement No. 14CM17SCON002GILBANE for Construction Management Services RFQ No. 14CM17 | Change Order No. 01 to GMP AM 01 | (\$1,678,673) | John T. Morris, Chief Facilities Officer | 2/13/20 | | |
| 26 | High School Site 80-H- SW-4 [*] | Estimated ODP for prototype new school relief project. | James B. Pirtle Construction Company, Inc. d/b/a Pirtle Construction Company | Agreement No. 18CM27SCONPIRTLE for Construction Management Services RFQ No. 18CM27 | Change Order No. 01 to GMP AM 02 | (\$20,235,740) | Behalf of John T. Morris, Chief Facilities Officer | 2/6/20 | | |
| 27 | Jones HS | Estimatedl ODP for select renovation of existing building systems, capital renewal project | McCree Design Builders, Inc. | Agreement No. 15CM02SCONMCCREE for Construction Management Services RFQ No. 15CM02 | Change Order No. 01 to GMP AM01 | (\$2,195,841) | Behalf of John T. Morris, Chief Facilities Officer | 2/20/20 | | |
| 28 | Meadow Woods MS | Estimated ODP for comprehensive needs project. | Wharton-Smith, Inc. | Agreement No. 18CM26SCONWHARTON for Construction Management Services RFQ No. 18CM26 | Change Order No. 01 to GMP AM 01 | (\$2,852,328) | John T. Morris, Chief Facilities Officer | 2/13/20 | | |
| 29 | Riverdale ES & Lakeville ES | Estimated ODP for HVAC renovation and radio enhancement distributed antenna system installation, capital renewal project. | CORE Construction Services of Florida, LLC | Agreement No. 19CM02SCONCORE for Construction Management Services RFQ No. 19CM02 | Change Order No. 01 to GMP AM 01 | (\$817,787) | John T. Morris, Chief Facilities Officer | 2/13/20 | | |
| 30 | Water Spring ES Site 49-E-W-4* | Final ODP reconciliation for prototype new school relief project. | Welbro Building Corporation, Inc. | Agreement No. 17CM12SCONWELBRO for Construction Management Services RFQ No. 17CM12 | Change Order No. 07 to GMP AM 01 | \$108,508 | John T. Morris, Chief Facilities Officer | 2/20/20 | | |



^{*}Not Funded by Sales Tax or Capital Renewal

| CONTRAC | CTS AMENDED | | | | | | |
|------------|-------------------|---|---------------------------------------|---|-----------|-----------------------------------|--------------|
| ITEM NO | SCHOOL | REASON FOR CHANGE | NAME OF FIRM | DESCRIPTION OF SERVICES | AMENDMENT | APPROVAL REQUIRED | CPSC DATE |
| 1 | Acceleration West | Additional services for building façade and roofing renovations to determine necessary improvements during construction phase, closeout post- construction phase and warranty phase for comprehensive project. | Terracon Consultants, Inc. | Amendment No. 01 to Work Authorization No. 1307122 for Building Envelope Consultant Services RFQ No. 1307PS | \$13,445 | Sr. Construction Director | 3/12/20 |
| 2 | Boone HS | Additonal design services to add acoustical panels in dining area, window treatments for all exterior windows, paint interior of Buildings 1100 (art, ceramics and photography laboratories), Building 1300 (classroom) and replace exterior stucco wall cladding at Building 700 (wrestling room) at upper roof area for cafeteria renovation, capital renewal project. (additional Est. Const. Cost \$300,000.00) | BRPH Architects-Engineers, Inc. | Design Change Directive No. 02 to Agreement No. 1405SCON003BRPH for Architectural & Engineering Services RFQ No. 1405PS | \$28,687 | Sr. Facilities Executive Director | 3/12/20 |
| 3 | District-Wide | Staffing schedule modification to support safety enhancement projects for continuing contract. | OHL Building, Inc. | Amendment No. 01 to Agreement No. 19CM09CCONOHL for Construction Management Services RFQ No. 19CM09 | \$0 | Sr. Construction Director | 3/12/20 |
| 4 | District-Wide | Staffing schedule modification to add subconsultant for continuing contract. | OCI Associates, Inc. | Amendment No. 03 to Agreement No. 1514CCONOCI for Mechanical, Electrical & Plumbing Engineering Services RFQ No. 1514PS | \$0 | Sr. Construction Director | 3/19/20 |
| | | | | | | | County |
| | | | Page 5 | 52 of 59 | | L Public S | Schools |

| ITEM SCHOOL REASON FOR CHANGE NAME OF FIRM SERVICES SE | CONTRAC | TS AMENDED | | | | | | |
|--|---------|---------------|---|-----------------------|---|-------|--------------------|---------|
| to fill vacant positions for support from 11/20 through 12/31/20 for project management and control services for program management contract. 6 District-Wide Staffing plan modifications to fill vacant positions for support from 01/01/2020 through 07/31/20 for project management and control services for program management and control services for program management contract. 7 Frangus ES Replacement (Support Services (Sup | ITEM | SCHOOL | | | | | _ | DATE |
| to fill vacant positions for support from 01/01/2020 through 07/31/20 for project management and control services for program management contract. 7 Frangus ES Reconciliation of DCD 01 (\$0.00) for site improvements to facilitate a more efficient flow of traffic during parent drop off and pick up times as identified during the design phase and DCD 02 (\$1,963.70) for offsite waterline tie into county utilities for prototype new school replacement project. 8 Lakeview MS Additional assessment during pre-design phase at Building 10, science laboratory, not previously included for roofing and fagade capital renewal project. 1 Terracon Consultants, or positions for Program Management Support Services RPQ No. 15PM05 (SN PRPH for Architectural & Engineering Services RPQ No. 16RU16 2 Amendment No. 01 to RAU16SCONBRPH for Architectural & Engineering Services RPQ No. 16RU16 3 11,964 Sr. Construction Director 8 Lakeview MS Additional assessment during pre-design phase at Building 10, science laboratory, not previously included for roofing and fagade capital renewal project. | 5 | District-Wide | to fill vacant positions for support from 1/1/20 through 12/31/20 for project management and control services for program management | d/b/a CMI | Agreement No. 15PM21CONCMI for Program Management Support Services | \$0 | | 3/5/20 |
| Replacement (\$0.00) for site incomprovements to facilitate a more efficient flow of traffic during parent drop of fand pick up times as identified during the design phase and DCD 02 (\$11,963.70) for offsite waterline tie into county utilities for prototype new school replacement project. 8 Lakeview MS Additional assessment during pre-design phase at Building 10, science laboratory, not previously included for roofing and façade capital renewal project. Agreement No. 16RU16 Engineering Services RFQ No. 16RU16 Agreement No. 16RU160 For Architectural & Engineering Services RFQ No. 16RU16 Agreement No. 16RU160 For Architectural & Engineering Services RFQ No. 16RU16 Agreement No. 16RU160 For Architectural & Engineering Services RFQ No. 16RU16 Agreement No. 16RU160 For Architectural & Engineering Services RFQ No. 10 to Work Authorization No. 1307136 For Building Envelope Consultant Services RFQ No. 1307PS For Building Envelope Consultant Services RFQ No. 1307PS | | | to fill vacant positions for support from 01/01/2020 through 07/31/20 for project management and control services for program | | Agreement No. 15PM05CONPARSONS for Program Management Support Services | ŕ | Executive Director | |
| Additional assessment during pre-design phase at Building 10, science laboratory, not previously included for roofing and façade capital renewal project. Terracon Consultants, Inc. Terracon Consultants, Inc. Terracon Consultants, Inc. Amendment No. 01 to Work Authorization No. 1307136 for Building Envelope Consultant Services RFQ No. 1307PS Sr. Construction Director Sp43 Sr. Construction Director | 7 | | Reconciliation of DCD 01 (\$0.00) for site improvements to facilitate a more efficient flow of traffic during parent drop off and pick up times as identified during the design phase and DCD 02 (\$11,963.70) for offsite waterline tie into county utilities for prototype new school replacement | Architects-Engineers, | Agreement No. 16RU16SCONBRPH for Architectural & Engineering Services | | | 3/12/20 |
| Orange County | 8 | Lakeview MS | Additional assessment during pre-design phase at Building 10, science laboratory, not previously included for roofing and façade | | Work Authorization No. 1307136 for Building Envelope Consultant Services | \$943 | | 3/12/20 |
| Page 53 of 59 Public Schools | | | | | | | | |

| CONTRAC | CTS AMENDED | | | | | | |
|---------|---|--|-------------------|--|-----------|------------------------------|---------|
| ITEM | SCHOOL | REASON FOR CHANGE | NAME OF FIRM | DESCRIPTION OF | AMENDMENT | APPROVAL | CPSC |
| NO | | | | SERVICES | | REQUIRED | DATE |
| 9 | Summerlake ES | Construction document | Rhodes & Brito | Design Change Directive | \$19,250 | Sr. Facilities | 3/19/20 |
| | (Site 85-E-W-4) * | revisions to include utility connections for additional 12 future growth portables and site modifications required to accommodate two (2) additional portables for prototype new school replacement project. (additional Est. Constr. Cost \$291,596.00) | Architects, Inc. | No. 02 to Agreement No. 18RU19SCONRHODES for Architectural & Engineering Services RFQ No. 18RU19 | | Executive Director | |
| 10 | Various Schools Safety Enhancement* | Additional preconstruction services at ten (10) schools for GMP preparation for the implementation of the distributed antenna system improvements, capital project. | R. L. Burns, Inc. | Amendment No. 01 to Work Authorization No. 12CM14074A for Construction Management Services RFQ No. 12CM14 | \$12,775 | Sr. Construction Director | 3/19/20 |

^{*}Not Funded by Sales Tax or Capital Renewal

| CHANG | GE ORDERS APPROVE | D | | | | | | |
|------------|--|---|-------------------------------------|---|--|----------------|--|--------------|
| ITEM NO | SCHOOL | REASON FOR CHANGE | NAME OF FIRM | DESCRIPTION OF | DOC# | C.O. AMOUNT | APPROVAL REQUIRED | CPSC DATE |
| 1 | Boone HS | Nineteen (19) days time extension due to notice to proceed issuance for safety enhancement distributed antenna system, capital project. | Wharton-Smith, Inc. | Work Authorization No. 12CM14101B for Construction Management Services RFQ No. 12CM14 | Change Order No. 01 | \$0 | Sr. Construction Director | 3/12/20 |
| 2 | College Park MS | Twenty (20) days time extension due to various project delays for new roof systems and gymnasium roof top units replacement, capital renewal project. | Clancy & Theys Construction Co. | Work Authorization No. 12CM14050B for Construction Management Services RFQ No. 12CM14 | Change Order No. 03 | \$0 | Sr. Construction Director | 3/12/20 |
| 3 | Colonial HS | Final GMP reconciliation for early demolition package of existing and construction of new athletic track, existing building systems and select site renovation, capital renewal project. | Gilbane Building Company | Agreement No. 14CM17SCON001GILBANE for Construction Management Services RFQ No. 14CM17 | Change Order No. 04 to GMP AM 01 | (\$153,307) | John T. Morris, Chief Facilities Officer | 3/12/20 |
| 4 | Exceptional Student Education Campus Consolidation | Wet demolition to comply with federal state and local regulations related to asbestos for Magnolia School replacement and new behavior center facility project. | Charles Perry Construction, Inc. | Agreement No. 18CM03SCONCHARLES for Construction Management Services RFQ No. 18CM03 | Change Order No. 03 to GMP AM 01 | \$27,000 | Sr. Facilities Executive Director | 3/5/20 |
| 5 | Jackson MS | Final GMP reconciliation for Building 400 classroom, select building systems renovations, capital renewal project. | Wharton-Smith, Inc. | Work Authorization No. 12CM14056B for Construction Management Services RFQ No. 12CM14 | Change Order No. 04 | (\$69,394) | John T. Morris, Chief Facilities Officer | 3/12/20 |
| 6 | Lake Gem ES | Additional four (4) days time extension to Phase 6 (the renovation of existing building 4 cafeteria and building 1 administration building) due to delay in issuance of Temporary Certificate of Occupancy for comprehensive project. | Wharton-Smith, Inc. | Agreement No. 17CM04SCONWHARTON for Construction Management Services RFQ No. 17CM04 | Change Order No. 06 to GMP AM 01 | \$0 | Sr. Construction Director | 3/5/20 |
| | | | | | | | Orange County | |
| | | | | Page 55 of 59 | | | Public Schools | |

| CHANG | E ORDERS APPROVE | D | | | | | | |
|-------|-------------------------------|--|---|---|--|----------|-----------------------------------|---------|
| ITEM | SCHOOL | REASON FOR CHANGE | NAME OF FIRM | DESCRIPTION OF | DOC # | C.O. | APPROVAL | CPSC |
| NO | | | | | | AMOUNT | REQUIRED | DATE |
| 7 | Lake Gem ES | Additional scope for window sills (A/E omission - \$3,552) and rerouted domestic water utilities at Building 9, Classrooms (A/E omission - \$10,485.73), lighting protection at Building 8, chiller yard (A/E omission - \$13,847.17) and new residential washer at Building 4, custodial room (Scope Requirement - \$463.90) due to delay in development of design scope for comprehensive project. | Wharton-Smith, Inc. | Agreement No. 17CM04SCONWHARTON for Construction Management Services RFQ No. 17CM04 | Change Order No. 05 to GMP AM 01 | \$28,349 | Sr. Facilities Executive Director | 3/12/20 |
| 8 | Lake George ES | Five (5) days time extension due to delay of temporary certification of occupancy for Phase 5 (HVAC renovation/upgrades to Administration Building 1, Kitchen/Dining Building 4 and site work) for comprehensive project. | CORE Construction Services of Florida, LLC | Agreement No. 17CM05SCON001CORE for Construction Management Services RFQ No. 17CM05 | Change Order No. 05 to GMP AM 01 | \$0 | Sr. Construction Director | 3/26/20 |
| 9 | Lake George ES | Twenty (20) days time extension due to delay in issuance of notice to proceed for Phase 6 (installation of safety enhancement, distributed antenna system components) for comprehensive project. | CORE Construction Services of Florida, LLC | Agreement No. 17CM05SCON001CORE for Construction Management Services RFQ No. 17CM05 | Change Order No. 06 to GMP AM 01 | \$0 | Sr. Construction Director | 3/5/20 |
| 10 | Southwest MS | Correction of standing water issues at main entry sidewalk, outdoor dining area and adjacent landscape areas due to flooding issues for comprehensive project. | Walker & Company, Inc. | Agreement No. 17CM13SCONWALKER for Construction Management Services RFQ No. 17CM13 | Change Order No. 03 to GMP AM 01 | \$28,112 | Sr. Facilities Executive Director | 3/12/20 |
| | | | | | | 00 | Orange County | |
| | Page 56 of 59 Public Schools | | | | | | | |

| CHANG | SE ORDERS APPROVE | D | | | | | | |
|------------|---|---|---|--|--|----------------|--|--------------|
| ITEM NO | SCHOOL | REASON FOR CHANGE | NAME OF FIRM | DESCRIPTION OF | DOC # | C.O. AMOUNT | APPROVAL REQUIRED | CPSC DATE |
| 11 | Southwest MS | Installation of safety enhancement distributed antenna system adding Phase 3 to project and 18 days time extension for comprehensive project. | Walker & Company, Inc. | Agreement No. 17CM13SCONWALKER for Construction Management Services RFQ No. 17CM13 | Change Order No. 04 to GMP 01 | \$319,252 | Board / John T. Morris, Chief Facilities Officer | 3/26/20 |
| 12 | Sunrise ES | Twenty (20) day time extension for Phase 6 (distributed antenna systems) due to notice to proceed issuance delay for comprehensive project. | CORE Construction Services of Florida, LLC | Agreement No. 17CM05SCON002CORE for Construction Management Services RFQ No. 17CM05 | Change Order No. 06 to GMP AM 01 | \$0 | Sr. Construction Director | 3/12/20 |
| 13 | University HS* | Twenty-one (21) days time extension due to delay in issuance notice to proceed for safety enhancement distributed antenna system, life safety project | Wharton-Smith, Inc. | Work Authorization No. 12CM14082B for Construction Management Services RFQ No. 12CM14 | Change Order No. 01 | \$0 | Sr. Construction Director | 3/5/20 |
| 14 | Various Schools Safety Enhancement-Group 2 | Twenty-one (21) days time extension due to proceed issuance delay for distributed antenna system life safety and/or capital renewal project. | Wharton-Smith, Inc. | Work Authorization No. 12CM14109 for Construction Management Services RFQ No. 12CM14 | Change Order No. 01 | \$0 | Sr. Construction Director | 3/12/20 |
| 15 | Winegard ES Replacement | Revision of construction documents to comply with City of Orlando review comments for new schools replacement project. | Williams Company Building Division, Inc. | Agreement No. 18CM09SCONWILLIAMS for Construction Management Services RFQ No. 18CM09 | Change Order No. 03 to GMP AM 01 | \$0 | Sr. Construction Director | 3/12/20 |
| | | | | | | | O Orange Co | |

| TRANS | SACTIONAL CHANGE O | RDERS | | | | | | |
|------------|--|---|---|---|--|----------------|--|--------------|
| ITEM NO | SCHOOL | REASON FOR CHANGE | NAME OF FIRM | DESCRIPTION OF | DOC# | C.O. AMOUNT | APPROVAL REQUIRED | CPSC DATE |
| 16 | Boone HS | Estimated ODP for gymnasium onsite replacement project. | Williams Company Building Division, Inc. | Agreement No. 17CM11SCON003WILLIAMS for Construction Management Services RFQ No. 17CM11 | Change Order No. 02 to GMP AM 01 | (\$150,000) | John T. Morris, Chief Facilities Officer | 3/26/20 |
| 17 | Facilities Building 100A [*] | Final ODP reconciliation for HVAC system replacement and upgrade, life safety project. | Clancy & Theys Construction Co. | Work Authorization No. 12CM14068C for Construction Management Services RFQ No. 12CM14 | Change Order No. 05 | \$1,379 | John T. Morris, Chief Facilities Officer | 3/19/20 |
| 18 | High School Site 113-H-W-4 | Estimated ODP for main building package, prototype new school relief project. | Wharton-Smith, Inc. | Agreement No. 18CM28SCONWHARTON for Construction Management Services RFQ No.18CM28 | Change Order No. 01 to GMP AM 02 | (\$20,856,246) | John T. Morris, Chief Facilities Officer | 3/5/20 |
| 19 | Oakshire ES & Pinewood ES | Estimated ODP for select building systems renovation, capital renewal project. | Johnson-Laux Construction, LLC | Agreement No. 17CM03SCONJOHNSON for Construction Management Services RFQ No. 17CM03 | Change Order No. 03 to GMP AM 03 | (\$27,893) | John T. Morris, Chief Facilities Officer | 3/12/20 |
| 20 | Pershing School (Site 208-K8-SE-3) | Final ODP reconciliation for prototype new school replacement project. | Williams Company Building Division, Inc. | Agreement No. 16CM27SCONWILLIAMS for Construction Management Services RFQ No. 16CM27 | Change Order No. 09 to GMP AM 02 | \$213,654 | John T. Morris, Chief Facilities Officer | 3/26/20 |
| 21 | Pine Hills Bus Depot* | Final ODP reconciliation for comprehensive project. | Ajax Building Corporation | Agreement No. 1510DBSCONAJAX for Design Build Services RFQ No. 1510DB | Change Order No. 08 to GMP AM 02 | \$226,337 | John T. Morris, Chief Facilities Officer | 3/19/20 |

^{*}Not Funded by Sales Tax or Capital Renewal



OCPS FACILITIES & CONSTRUCTION CONTRACTING

RFQs in Progress: APRIL 2020

| No. | Contract Description | Pre Submittal Meeting | Open Date | Shortlist Meeting | Interview Meeting | Board / CFO Date | Construction Cost | Status |
|---------------|--|--------------------------|-----------|----------------------|----------------------|---------------------|-------------------|----------|
| | A/E Services for | | | | | | | |
| RFQ | Glenridge MS Capital | | | | | | | |
| 2003PS | Renewal Project | 2/18/2020 | 3/4/2020 | 3/17/2020 | 3/31/2020 | 4/14/2020 | \$4,176,000.00 | On-Going |
| | CM Services for | | | | | | | |
| RFQ | Glenridge MS Capital | | | | | | | |
| 20CM04 | Renewal Project | 3/3/2020 | 3/17/2020 | 3/24/2020 | 4/7/2020 | 4/28/2020 | \$4,176,000.00 | On-Going |
| RFQ 2005PS | A/E Services for Avalon & Meadowbrook MS Capital Renewal Project | 3/18/2020 | 4/2/2020 | 4/14/2020 | 4/28/2020 | 5/12/2020 | \$4,500,000.00 | On-Going |
| | CM Complete for | | | | | | | |
| DEO | CM Services for Avalon & Meadowbrook | | | | | | | |
| RFQ | | 0 /05 /000 | 4/45/2020 | 1/20/2020 | 5 /4 2 /2 2 2 | c /o /o o o | 44.500.000.00 | 0 0 : |
| 20CM06 | MS Capital Renewal Project | 3/25/2020 | 4/15/2020 | 4/29/2020 | 5/12/2020 | 6/9/2020 | \$4,500,000.00 | On-Going |
| DEO | CM Services for | | | | | | | |
| RFQ | Site 30-E-SE-3 New | | | | | | 1 | |
| 20CM07 | Elementary School Project | 4/21/2020 | 5/5/2020 | 5/19/2020 | 6/4/2020 | 6/23/2020 | \$21,000,000.00 | On-Going |

Notes

| - | | |
|---|--|--|
| | | |
| | | |
| | | |
| | | |
| | | |
| | | |
| | | |
| | | |
| | | |

